



Amal Speciality Chemicals Ltd Annual Report 2023-24

### Contents

Setting goals is the first step in turning the invisible into the visible.

~ Tony Robbins

01	Corporate profile	15	Management Discussion and Analysis
02	Purpose	16	Corporate Governance Report
03	Values	23	Notice
04	Board of Directors	26	Independent Auditor's Report
05	Directors' Report	36	Financial Statements
10	Annexure to the Directors' Report		

#### Forward looking statements

In this annual report, we have shared information and made forward looking statements to enable investors to know our product portfolio, business logic and direction and thereby comprehend our prospects. Such statements that we make are based on our assumptions. We have tried wherever possible to identify such statements by using words such as 'anticipate', 'believe', 'estimate', 'intend', 'plan', 'project' or words of similar substance in connection with any discussion of future performance. We cannot guarantee that these forward looking statements will be realised although we believe we have been prudent in our assumptions. The actual results may be affected because of uncertainties, risks and even inaccurate assumptions. If uncertainties or known or unknown risks materialise or if underlying assumptions prove inaccurate, actual results can vary materially from those anticipated, believed, estimated, intended, planned or projected. We undertake no obligation to publicly update any forward looking statements, whether as a result of new information, future events or otherwise.

# Corporate identity





Amal Speciality Chemicals Ltd is a wholly-owned subsidiary company of Amal Ltd. The Company is engaged in the manufacturing and marketing of bulk chemicals such as Sulphuric acid 98%, Oleum 25%, Oleum 65% and liquid Sulfur trioxide.

The plant located in Ankleshwar, Gujarat, India has a production capacity of 300 tpd.

### Purpose

We are committed to significantly enhancing value for our stakeholders by:



fostering a spirit of continuous learning and innovation



adopting developments in science and technology



providing high quality products and services, thus becoming the most preferred partner



having people who practice Values and exemplify a high standard of behaviour



seeking sustained, dynamic growth and securing long-term success



taking responsible care of the surrounding environment



improving the quality of life of the communities we operate in

### Values



In an environment where change is a way of life, continuity of Values provides stability and is fundamental to us. We have therefore formalised key Values and are committed to institutionalising them. We will seek to create an environment wherein these Values are consistently practised, nurtured and ensured that they are not compromised.



#### **INTEGRITY**

Working with honesty, following the highest standards of professionalism. Integrity is when our decisions and actions remain consistent with our thoughts and words, written or spoken.





How well we work with others depends on our ways to connect and this in turn is based on our level of understanding of human relationships. This certainly does not mean that we accept poor performance, but that we do it the right way. Understanding is the external manifestation of internal realisation.

#### UNITY



Working together and taking advantage of synergy while harnessing unique abilities of each of us to achieve a larger goal. Unity is the realisation that though we may work in different areas, we are finally interconnected and that interdependence is a higher order of living than independence. Though we may be many, we share a common purpose.

#### RESPONSIBILITY



Delivering value and taking ownership of actions. Responsibility must also give us the realisation that what is good for the business must be in the overall good. In essence, we must work with a spirit of trusteeship for the shareholders and other stakeholders. What comes to us must be returned many times over.



#### **EXCELLENCE**

A drive that is more from inside than outside; it is about us seeking to continuously improve and develop an eye for innovation even in day to day work. Excellence is about excelling in everything we do and not giving up. Excellence is also a journey, not simply a destination in itself.

## **Board of Directors**



Mr. Rajeev Kumar



Mahalakshmi Subramanian



Syamal De



Yogesh Vyas



Ankit Mankodi

### Directors' Report



Dear Members.

The Board of Directors (Board) presents the annual report of Amal Speciality Chemicals Ltd together with the audited Financial Statements for the year ended on March 31, 2024.

#### 01. Financial results

(₹ lakhs)

	2023-24	2022-23
Revenue from operations	5,785.85	2,305.86
Other income	0.56	0.07
Total revenue	5,786.41	2,305.93
Loss before tax	(195.03)	(1,654.81)
Tax	-	-
Loss for the year	(195.03)	(1,654.81)
Balance brought forward	(1,719.14)	(64.33)
Balance carried forward	(1,914.17)	(1,719.14))

#### 02. Performance

The Company operates a 300 tpd Sulfuric acid plant. The plant was commissioned on July 21, 2022. During 2023-24, a full year of operations, the Company achieved a revenue of ₹ 5,785.85 lakhs against ₹ 2,305.86 lakhs of 2022-23 and incurred a loss of ₹ 195.03 lakhs against loss of ₹ 1.654.81 lakhs in 2022-23.

#### 03. Dividend

The Board did not recommend any dividend on the equity shares for the financial year ended on March 31, 2024.

# 04. Energy conservation, technology absorption and foreign exchange earnings and outgo

Information required under Section 134(3)(m) of the Companies Act, 2013, read with Rule 8(3) of the Companies (Accounts) Rules, 2014, as amended from time to time, forms part of this report, which is given on page number 10.

#### 05. Insurance

The Company has taken adequate insurance to cover the risks to its employees, property (land

and building), plant, equipment, other assets and third-parties.

#### 06. Risk management

Risk management is an integral part of the business practices of the Company. The framework of risk management concentrates on formalising a system to deal with the most relevant risks, building on existing management practices, knowledge and structures. With the help of a reputed international consultancy firm, the Company has developed and implemented a comprehensive risk management system to ensure that risks to the continued existence of the Company as a going concern and to its growth are identified and remedied on a timely basis. While defining and developing the formalised risk management system, leading standards and practices have been considered. The risk management system is relevant to business reality, pragmatic and simple and involves the following:

a) Risk identification and definition –
 Focuses on identifying relevant risks,

creating | updating clear definitions to ensure undisputed understanding along with details of the underlying root causes | contributing factors.

- b) Risk classification Focuses on understanding the various impacts of risks and the level of influence on their root causes. This involves identifying various processes, generating the root causes and a clear understanding of risk inter-relationships.
- c) Risk assessment and prioritisation -Focuses on determining risk priority and risk ownership for critical risks. This involves the assessment of the various impacts taking into consideration the risk appetite and the existing mitigation controls.
- d) Risk mitigation Focuses on addressing critical risks to restrict their impact(s) to an acceptable level (within the defined risk appetite). This involves a clear definition of actions, responsibilities and milestones.
- e) Risk reporting and monitoring Focuses on providing to the Audit Committee and the Board, periodic information on risk profile evolution and mitigation plans.

#### Roles and responsibilities

#### Governance

The Board has approved the Risk Management Policy of the Company. The Company has laid down procedures to inform the Board on a) to d) listed above. The Board reviews and guides the Risk Management Policy.

#### Implementation

Implementation of the Risk Management Policy is the responsibility of the Management. It

ensures the functioning of the risk management system as per the guidance of the Board.

The Company has a risk management oversight structure in which each sub-segment has a Chief Risk and Compliance Officer.

The Management at various levels takes accountability for risk identification, appropriateness of risk analysis, and timeliness as well as the adequacy of risk mitigation decisions at both individual and aggregate levels.

It is also responsible for the implementation, tracking and reporting of defined mitigation plans, including periodic reporting to the Board.

As per the requirements of Rule 3(1) of the Companies (Accounts) Rules 2014, the Company uses only such accounting software for maintaining its books of accounts that records the audit trail of all the transactions, creates an edit log of all the changes made in the books of accounts along with when such changes are made and by whom. This feature of recording audit trail has operated throughout the year and was not tampered with during the year.

In respect of the aforesaid accounting software, after thorough testing and validation, audit trail was not enabled for direct data changes at the database level in view of the possible impact on efficient performance of the system.

In respect of audit trail at the database level, the Company has established and maintained an adequate internal control framework over its has concluded that the internal controls for the year ended March 31, 2024, were effective.

The Company is in the process of system upgradation to meet the database level audit trail requirement. We expect to implement this from May 01, 2024.



#### 07. Internal financial controls

The internal financial controls over financial reporting are designed to provide reasonable assurance regarding the reliability of financial reporting and the preparation of the Financial Statements. These include those policies and procedures that:

- a) pertain to the maintenance of records, which in reasonable detail, accurately and fairly reflect the transactions and dispositions of the assets of the Company,
- b) provide reasonable assurance that the transactions are recorded as necessary to permit the preparation of the Financial Statements in accordance with Generally Accepted Accounting Principles and that receipts and expenditures are being made only in accordance with authorisations of the Management and the Directors of the Company,
- c) provide reasonable assurance regarding the prevention or timely detection of unauthorised acquisition, use or disposition of the assets that can have a material effect on the Financial Statements. A reputed international consultancy firm has reviewed the adequacy of the internal financial controls with respect to the Financial Statements.

The Management assessed the effectiveness of the internal financial controls over financial reporting as of March 31, 2024, and the Board believes that the controls are adequate.

#### 08. Fixed deposits

During 2023-24, the Company did not accept any fixed deposits.

#### 09. Loans, guarantees, investments and security

During 2023-24, the Company did not give any loan, provide guarantee or make any investment.

### 10. Subsidiary, joint venture and associate company

The Company does not have any subsidiary, joint venture or associate company.

#### 11. Related party transactions

All the transactions entered into with the related parties were in ordinary course of business and on an arm's length basis. Details of such transactions are given on page number 66. No transactions were entered into by the Company that required disclosure in Form AOC-2.

#### 12. Corporate social responsibility

The provisions of Section 135 of the Act are not applicable to the Company.

#### 13. Annual return

Annual return for 2023-24 is available for inspection at the registered office of the Company.

#### 14. Auditors

Deloitte Haskins & Sells LLP, Chartered Accountants issued the Auditor's Report for the financial year ended on March 31, 2024.

The Auditor's Report does not contain any qualification, reservation or adverse remark. The report is enclosed with the Financial Statements in this annual report.

#### Secretarial Auditors

Jitendra Leeya, the Company Secretary is appointed as a Secretarial Auditor for 2023-24 and his report is given on page number 11.

#### 15. Directors' responsibility statement

Pursuant to Section 134(5) of the Companies

- Act, 2013, the Directors confirm that, to the best of their knowledge and belief:
- 15.1 In preparation of the annual accounts for the financial year ended on March 31, 2024, the applicable accounting standards have been followed and there are no material departures.
- 15.2 The accounting policies were selected and applied consistently, the judgements and estimates thus made were reasonable and prudent so as to give a true and fair view of the state of affairs of the Company at the end of the financial year and of the profit and loss of the Company for that period.
- 15.3 Proper and sufficient care was taken for the maintenance of adequate accounting records in accordance with the provisions of the Act for safeguarding the assets of the Company and for preventing and detecting fraud and other irregularities.
- 15.4 The attached annual accounts for the year ended on March 31, 2024, were prepared on a going concern basis.
- 15.5 Adequate internal financial controls to be followed by the Company were laid down and the same were adequate and operating effectively.
- 15.6 Proper systems were devised to ensure compliance with the provisions of all applicable laws and the same were adequate and operating effectively.

#### 16. Directors

- 16.1. Appointments | Reappointments | Cessations
- 16.1.1. Subject to approval of the members in the AGM, Ms Mahalakshmi Subramanian was appointed as an Independent Director effective, September 20, 2023.
- 16.1.2.According to the Articles of Association of the Company, Mr Rajeev Kumar retires by rotation and being eligible offers himself for

- reappointment at the forthcoming Annual General Meeting.
- 16.2. Policy on appointment and remuneration

  The salient features of the Policy are as under:
- 16.2.1. Appointment

While appointing the Directors, the Board considers the following factors:

- a) Qualification: well-educated and experienced in senior leadership positions in industry | profession
- b) Trait: positive attributes and qualities
- c) Independence: criteria prescribed in Section 149(6) of the Companies Act, 2013, for the Independent Directors, including no pecuniary interest and conflict of interest
- 16.2.2. Remuneration of the Non-executive Directors
  - a) Sitting fees: up to ₹ 40,000 for attending the Board meeting.
  - b) Commission: nil

## 17. Key Managerial Personnel and other employees

17.1 Appointments and cessations of Key Managerial Personnel

There were no appointments | cessations of the Key Managerial Personnel during 2023-24.

17.2 Remuneration

The Remuneration Policy of the Key Managerial Personnel and other employees consist of the following:

- 17.2.1 Components:
  - a) Fixed pay
    - i) Basic salary
    - ii) Allowances
    - iii) Perquisites
    - iv) Retirals



- b) Variable pay
- 17.2.2 Factors for determining and changing fixed pay:
  - a) Existing compensation
  - b) Education
  - c) Experience
  - d) Salary bands
  - e) Performance
  - f) Market benchmark
- 17.2.3 Factors for determining and changing variable pay:
  - a) Business performance
  - b) Individual performance
  - c) Work level

#### 18. Analysis of remuneration

There is no employee who falls within the criteria provided in Section 134(3)(q) and Section 197(12) of the Companies Act, 2013, read with Rule 5 of the Companies (Appointment and Remuneration of Managerial Personnel) Rules, 2014. The Company is therefore not required to disclose the required information.

#### 19. Management Discussion and Analysis

The Management Discussion and Analysis covering the performance of the Company is given on page number 15.

#### 20. Corporate Governance Report

#### 20.1. Report

The Corporate Governance Report is given on page number 16. Details about the number of meetings of the Board held during 2023-24 are given on page number 19.

#### 20.2. Secretarial standards

Standards as applicable to the Company were followed and complied with during 2023-24.

20.3. Prevention, prohibition and redressal of sexual harassment

Details required under the Sexual Harassment of Women at Workplace (Prevention, Prohibition and Redressal) Act, 2013 and rules thereunder are given on page number 20.

#### 20.4 Secretarial standards

Secretarial standards as applicable to the Company were followed and complied with during 2023-24.

#### 21. Acknowledgements

The Board expresses its sincere thanks to all the employees, suppliers, investors, lenders, regulatory and government authorities for their support.

For and on behalf of the Board of Directors

	(Rajeev Kumar)	(Yogesh Vyas)
Mumbai	Director	Director
April 18, 2024	DIN: 07731459	DIN: 08914578

### Annexure to the Directors' Report

No.	Subject title	Page
1.	Energy conservation technology absorption and foreign exchange earnings and outgo	10
2.	Secretarial Auditors report	11

#### 1. Energy conservation, technology absorption and foreign exchange earnings and outgo

Information required under Section 134(3)(m) of the Companies Act, 2013, read with Rule 8(3) of the Companies (Accounts) Rules, 2014 as amended from time to time, forms a part of this report. However, as per the provisions of Section 136 of the Companies Act, 2013 the report and accounts are being sent to all the members excluding the information relating to the conservation of energy, technology absorption, foreign exchange earnings and outgo.

### Secretarial Audit Report



# Form number MR - 3 Secretarial Audit Report

For the financial year ended March 31, 2024
[Pursuant to section 204(1) of the Companies Act, 2013 and rule No.9 of
The Companies (Appointment and Remuneration of Managerial Personnel) Rules, 2014]

To,

The Members of Amal Speciality Chemicals Ltd

I have conducted the Secretarial Audit of the compliance of applicable statutory provisions and the adherence to good corporate practices by Amal Speciality Chemicals Ltd (hereinafter called "the Company"). The Secretarial Audit was conducted in a manner that provided me with a reasonable basis for evaluating the corporate conducts I statutory compliances and expressing my opinion thereon.

Based on my verification of the Company's books, papers, minute books, forms and returns filed and other records maintained by the Company and also the information provided by the Company, its officers, agents and authorised representatives during the conduct of the secretarial audit, I hereby report that in my opinion, the Company has, during the audit period covering the Financial Year ended on March 31, 2024, has complied with the statutory provisions listed hereunder and also that the Company has proper Board-processes and compliance- mechanism in place to the extent, in the manner and subject to the reporting made hereinafter:

I have examined the books, papers, minute books, forms and returns filed and other records maintained by the Company for the Financial Year ended on March 31, 2024, according to the provisions of:

- i) The Companies Act, 2013 (the Act) and the rules made thereunder;
- ii) The Securities Contracts (Regulation) Act, 1956 (SCRA) and the rules made there under;
- iii) The Depositories Act, 1996 and the regulations and bye-laws framed there under;
- iv) Foreign Exchange Management Act, 1999 and the rules and regulations made there under to the extent of Foreign Direct Investment, Overseas Direct Investment and External Commercial Borrowings;
- v) The following regulations and guidelines prescribed under the Securities and Exchange Board of India Act, 1992 (SEBI Act):
  - a) The Securities and Exchange Board of India (Substantial Acquisition of Shares and Takeovers) Regulations, 2011;
  - b) The Securities and Exchange Board of India (Prohibition of Insider Trading) Regulations, 2015;
  - c) The Securities and Exchange Board of India (Issue of Capital and Disclosure Requirements) Regulations, 2018;
  - d) The Securities and Exchange Board of India (Share Based Employee Benefits and Sweat Equity) Regulations, 2021;
  - e) The Securities and Exchange Board of India (Issue and Listing of Non-Convertible Securities) Regulations, 2021;

- f) The Securities and Exchange Board of India (Registrars to an Issue and Share Transfer Agents)
  Regulations, 1993 regarding the Companies Act and dealing with clients;
- g) The Securities and Exchange Board of India (Delisting of Equity Shares) Regulations, 2021;
- h) The Securities and Exchange Board of India (Buy-back of Securities) Regulations, 2018; and
- i) The Securities and Exchange Board of India (Depositories and Participants) Regulations, 2018

However, it has been found that there were no instances requiring compliance with the provisions of the laws indicated at point no. (ii), (iii) and (v) mentioned hereinabove during the period under review.

vi) For review of other sector-specific laws as applicable to the Company, due to diverse laws applicable to the sector in which the Company operates and the remote location of manufacturing operations carried out by the Company, it was not feasible to verify the compliance management system relating to sector-specific laws and therefore, the same has not been verified and reported.

I have also examined compliance with the applicable clauses of the following:

- (i) Secretarial Standards issued by The Institute of Company Secretaries of India.
- (ii) The SEBI (Listing Obligations & Disclosure Requirements) Regulations, 2015;

However, it was noted that the SEBI (Listing Obligations & Disclosure Requirements) Regulations, 2015 are not applicable to the Company as securities of the Company are not listed on any recognized stock exchange.

During the period under review, the Company has complied with the provisions of the Act, rules, regulations, guidelines and standards, mentioned hereinabove and there is an adequate compliance management system for the purpose of laws applicable to the Company as mentioned hereinabove. I have relied on the representations made by the Company and its representatives for systems and mechanisms formed by the Company for compliance of laws and regulations applicable to the Company.

I further report that the Board of Directors of the Company is duly constituted with proper balance of Directors, Non-executive Directors and Independent Directors, wherever applicable. The changes in the composition of the Board of Directors that took place during the period under review were carried out in compliance with the provisions of the Act. During the year under review, the designation of Mr Syamal De (DIN: 08963169) was changed from Director to Whole-time Director of the Company effective, September 20, 2023, for the period of five years and Ms Mahalakshmi Subramanian (DIN: 06940781), Independent Director of holding company was appointed as an Additional Director of the Company being a material subsidiary company.

Adequate notice is given to all Directors to schedule the Board Meetings. The agenda and detailed notes on the agenda are sent at least seven days in advance in all cases except cases where shorter notice is given, and a system exists for seeking and obtaining further information and clarifications on the agenda items before the meeting and for meaningful participation at the meeting.

Majority decision is carried through while the views of the dissenting members are captured and recorded as part of the minutes, wherever required.

I further report that there are adequate systems and processes in the Company commensurate with the size and operations of the Company to monitor and ensure compliance with applicable laws, rules, regulations and quidelines mentioned hereinabove.



I further report that during the audit period of the Company there were no specific events | actions having a major bearing on the Company's affairs in pursuance of the above referred laws, rules, regulations, guidelines, standards, etc except the following:

- During the year under review, the Company has increased authorised share capital from ₹ 30,00,00,000 (thirty crores) divided into 1,00,00,000 (one crore) equity shares of ₹ 10/- each and 2,00,00,000 (two crores) non-cumulative redeemable preference shares of ₹ 10/- each to ₹ 52,00,00,000 (fifty two crores) divided into 1,00,00,000 (one crore) equity shares of ₹ 10/- each and 4,20,00,000 (four crores twenty lakhs) non-cumulative redeemable preference shares of ₹ 10/- each by passing necessary resolutions at the General Meeting of the Company held on December 12, 2023.
- During the year under review, the Board of Directors at their meeting held on January 11, 2024, passed
  the resolution for conversion of inter-company deposit of Amal Ltd (holding company) into 10.5%
  must appear on the same line redeemable preference shares and the same was approved by shareholders
  in their meeting held on January 12, 2024.
- During the year under review, the Company increased paid-up share capital by way of allotment of 1,69,90,000 non-convertible redeemable preference shares of ₹ 10/- each after conversion of loan to the holding company, Amal Ltd through preferential allotment process at the Board meeting held on lanuary 17, 2024.
- During the year under review, the Company increased paid-up share capital by way of allotment of 50,00,000 10.5% non-cumulative redeemable preference shares of ₹ 10/- each to the holding company, Amal Ltd through preferential allotment process at the Board meeting held on February 15, 2024.

Date: April 18, 2024 CS Jitendra Leeya
Place: Ahmedabad Practicing Company Secretary

Membership number: A 31232

Certificate of practice number: 14503

UDIN: A031232F000167456

Peer review certificate number: 2089 | 2022

Note: This report is to be read with my letter of even date which is annexed as <u>Annexure A</u> and forms an integral part of this report.

#### Annexure - A

To.

The Members of Amal Speciality Chemicals Ltd

Subject: Secretarial Audit Report for the Financial Year ended on March 31, 2024

My report of even date is to be read along with this letter.

- 1. Maintenance of secretarial records is the responsibility of the Management of the Company. My responsibility is to express an opinion on these secretarial records based on my audit.
- 2. I have followed the audit practices and processes as were appropriate to obtain reasonable assurance about the correctness of the contents of the secretarial records. The verification was done on a test basis to ensure that correct facts are reflected in secretarial records. I believe that the processes and practices I followed, provide a reasonable basis for my opinion.
- 3. I have not verified the correctness and appropriateness of the financial records and books of accounts of the Company.
- 4. Wherever required, I have obtained the Management representation about the compliance of laws, rules, regulations, happening of events, etc.
- 5. The compliance of the provisions of corporate and other applicable laws, rules, regulations and standards is the responsibility of the Management. My examination was limited to the verification of procedures on a test basis.
- 6. The Secretarial Audit report is neither an assurance as to the future viability of the Company nor of the efficacy or effectiveness with which the Management has conducted the affairs of the Company.

Date: April 18, 2024 Place: Ahmedabad CS Jitendra Leeya
Practicing Company Secretary

Membership number: A 31232

Certificate of practice number: 14503

UDIN: A031232F000167456

Peer review certificate number: 2089 | 2022

### Management Discussion and Analysis



Amal Speciality Chemicals Ltd is a wholly-owned subsidiary company of Amal Ltd. The Company is engaged in the manufacturing and marketing of bulk chemicals such as Sulphuric acid 98%, Oleum 25%, Oleum 65% and liquid Sulfur trioxide. The plant is located in Ankleshwar, Gujarat, India. These chemicals find their use in several industries like Dyestuff, Fertiliser, Personal Care, Petrochemical, Pharmaceutical, Textile, etc. These chemicals are generally sold locally within a radius of 200 km from the manufacturing site.

The Company was incorporated on October 12, 2020, and has implemented a 300 tpd Sulfuric acid plant. The operations of the Company started in the quarter that ended on September 30, 2022. The Company achieved a revenue from operations of ₹ 5,785.85 lakhs against ₹ 2,305.86 lakhs during the first full year of operations.

The world market for Sulphuric acid is estimated at 283 mn mt per annum and the Indian market is 160 lakhs mt per annum. The world and Indian markets are growing by about 3% per annum.

The manufacturing plant of the Company at Ankleshwar has an installed capacity of 300 mt per day of Sulphuric acid (including downstream products). Optimising the product mix is a key factor. The way to succeed in these products is to ensure high capacity utilisation, excellent conversion efficiency and full deployment of the by-product, steam.

The products manufactured by the Company are commodities in nature whose prices and contributions fluctuate significantly. The price of the key raw material, Sulphur varies from month to month. There are uncertainties associated with this market and the Company is working to minimise the impact of such aberrations to sustain the operations and identify new opportunities to grow.

#### INTERNAL CONTROL SYSTEMS

The internal control systems of the Company are commensurate with the nature of its business and the size and complexity of its operations. These are routinely tested, certified and upgraded wherever required by the Statutory as well as the Internal Auditors covering all key areas of business. Significant audit observations and follow-up actions and recommendations thereon are reported to the Senior Management and the Board for their review.

#### **HUMAN RESOURCES**

The Company believes that people are the foundation on which the business is built, and this remains a key focus area. It continued with its drive to institutionalise and upgrade HR processes. In particular, it focused on improving its processes related to recruitment, training and development, performance management and succession planning in order to manage a dynamic and growing business.


The training needs are identified based on self-assessment and L+1 assessment. In addition, there are certain standard courses which everyone is expected to go through, depending upon his | her grade.



# Corporate Governance Report

The difference between what we do and what we are capable of doing would suffice to solve most of the problems of the world.

~ Mahatma Gandhi





#### 1. Philosophy

Transparency and accountability are the two basic tenets of corporate governance. Amal Speciality Chemicals Ltd is proud to belong to a Group whose Founder lived his life with eternal Values and built the business enterprises on the foundation of good governance.

The Company is committed to conducting business in the right way, which means taking decisions and acting in an ethical way and in compliance with the applicable legal requirements. It endeavours to continuously improve its corporate governance performance with a view to earn the trust and respect of all its stakeholders.

The Board of Directors (Board) is responsible for and is committed to good corporate governance and plays a critical role in overseeing how the Management serves the short and long-term interests of the shareholders and other stakeholders.

#### Board

#### 2.1 Board business

The normal business of the Board comprises:

#### 2.1.1 Approving:

- a) capital expenditure and operating budgets
- b) commission payable to the Directors within the limit set by the shareholders
- c) contracts in which the Director(s) are deemed to be interested
- d) creation of charge on assets in favour of lenders
- e) declaration of interim dividend
- f) joint ventures, collaborations, mergers and acquisitions
- g) loans and investments
- h) matters requiring Statutory | Board consent
- i) sale of investments and assets
- j) short, medium or long-term borrowings
- k) unaudited quarterly financial results and audited annual accounts, including segments revenue, results and capital employed

#### 2.1.2 Monitoring:

- a) effectiveness of the governance practices and making desirable changes
- b) implementation of performance objectives and corporate performance
- c) potential conflicts of interest of the Management, the Board Members and the shareholders, including misuse of corporate assets and abuse in related party transactions
- d) the Board nomination process such that it is transparent and results in diversity of experience, gender, knowledge, perspective and thoughts in the Board
- e) the Management and providing strategic guidance while ensuring that encouraging positive thinking does not result in over-optimism that either leads to significant risks not being recognised or exposes the Company to excessive risk

#### 2.1.3 Noting:

- a) general notices of interest of the Directors
- b) minutes of the meetings of the Board and its committees and also the resolution(s) passed by circulation

#### 2.1.4 Recommending:

- a) appointment of the Statutory Auditors
- b) final dividend

#### 2.1.5 Reviewing:

- a) corporate strategy, major plans of action, Risk Policy, annual budgets and business plans
- b) default in payment of statutory dues
- c) fatal or serious accidents, dangerous occurrences and material environmental matters
- d) foreign exchange exposure and exchange rate movement, if material
- e) the integrity of the accounting and financial reporting systems and that appropriate systems of control are in place, in particular, systems for risk management, financial and operational control, and compliance with the law and relevant standards

#### 2.1.6 Setting:

- a) a well-defined mandate, composition and working procedures of the Committees
- b) corporate culture and the Values

#### 2.1.7 Others:

- a) Acting on a fully informed basis, in good faith, with due diligence and care, and in the best interest of the Company and the shareholders
- b) Aligning remuneration of the key executives and the Board Members with the long-term interests of the Company and the shareholders
- c) Applying high ethical standards
- d) Assigning a sufficient number of Non-executive Board Members capable of exercising independent judgement to items where there is potential for a conflict of interest
- e) Assisting the Executive Management by challenging the assumptions underlying strategy, strategic initiatives (such as acquisitions), risk appetite, exposures and the key areas of focus for the Company
- f) Encouraging training of the Directors on a continuous basis to ensure that the Board Members are kept updated
- g) Exercising objective and independent judgement on corporate affairs



- h) Facilitating the Independent Directors to perform their role effectively as the Board Members and also as the members of Committees
- i) Meeting the expectations of operational transparency of the stakeholders while maintaining the confidentiality of information to foster a culture of good decision-making

#### 2.2 Appointment and tenure

2|3<sup>rd</sup> of the Directors (other than the Independent Directors) are rotational Directors. 1|3<sup>rd</sup> of rotational Directors retire in every Annual General Meeting (AGM) and, if eligible, offer themselves for reappointment.

#### 2.3 Composition, name, other directorships | committee memberships

The Board comprises experts drawn from diverse fields | professions. It consists of five members:

No.	Name	Directorship(s) in other company(ies) <sup>1</sup>	the Committee(s)	Chairmanship(s) of the Committee(s) of the Board(s) <sup>2</sup>
	Rajeev Kumar	2	_	_
2.	Mahalakshmi Subramanian³	1	1	1
3.	Syamal De	-	-	-
4.	Yogesh Vyas	_	_	_
5.	Ankit Mankodi	_	_	_

<sup>&</sup>lt;sup>1</sup>This excludes Directorships in foreign companies and private limited companies.

#### 2.4 Board meetings and attendance in meetings

Name	Board Meetings and attendance						
	1 Wednesday April 19, 2023	•	3 Wednesday September 20, 2023	•	5 Thursday January 11, 2024	Total attendance in Board meeting	attendance Tuesday August 22, 2023
Rajeev Kumar	✓	✓	✓	✓	✓	5	✓
Mahalakshmi Subramanian <sup>1</sup>	NA	NA	NA	<b>√</b>	<b>√</b>	2	NA
Syamal De	✓	✓	✓	✓	✓	5	✓
Yogesh Vyas	✓	✓	✓	✓	✓	5	✓
Ankit Mankodi	<b>√</b>	✓	<b>√</b>	✓	✓	5	<b>√</b>

<sup>&</sup>lt;sup>1</sup> effective September 20, 2023

<sup>&</sup>lt;sup>2</sup>Memberships | Chairmanships of only the Audit Committees and Stakeholders Relationship Committees of all public limited companies, including the Company were considered.

<sup>&</sup>lt;sup>3</sup> effective September 20, 2023

#### 2.5 Appointment | Cessation

#### 2.5.1 Appointed

Ms Mahalakshmi Subramanian was appointed as an additional Independent Director effective, September 20, 2023.

#### 2.6 Remuneration

(₹ lakhs)

	Name	Remuneration during 2023-24			
		Sitting fees	Salary and perquisites	Commission	Total
1.	Rajeev Kumar	-	-	-	-
2.	Mahalakshmi subramanian¹	60,000			
	Syamal De	-	-	-	-
	Yogesh Vyas	-	-	-	-
	Ankit Mankodi	-	-	-	-

<sup>&</sup>lt;sup>1</sup> effective September 20, 2023

Sitting fees upto ₹ 30,000/- per meeting is paid to Independent Directors.

#### 3. Committees of the Board

The Board has not constituted any committee.

#### 4. Company policies

#### 4.1 Compliance

Compliance certificates confirming due compliance with statutory requirements are placed at the Board meeting for review by the Directors. A system of ensuring material compliance with the laws, orders, regulations and other legal requirements concerning the business and affairs of the Company is in place. Instances of non-compliance, if any, are also separately reported to the Board and subsequently rectified.

#### 4.2 Code of conduct

The Company follows the code of conduct adopted by Amal Ltd, the holding company of the Company.

All the Directors and Senior Management personnel have affirmed their compliance with the code of conduct.

#### 4.3 Prevention of sexual harassment of women at workplace

Pursuant to the Sexual Harassment of Women at Workplace (Prevention, Prohibition and Redressal) Act, 2013 and the Sexual Harassment of Women at Workplace (Prevention, Prohibition and Redressal) Rules, 2013, the Company has framed a policy on the prevention of sexual harassment of women at



workplace and constituted Internal Complaints Committee. The status of complaints received during 2023-24 is as under:

Filed during 2023-24	Nil
Disposed of during 2023-24	Nil
Pending as at end of 2023-24	Nil

#### 4.4 Related party transactions

The Company has formulated a Related Party Transactions Policy.

#### 5. Affirmation and disclosure

There were no materially significant related party transactions, pecuniary transactions or relationships between the Company and its Directors or the Management and their subsidiary companies or relatives, among others, during 2023-24 that may have a potential conflict with the interests of the Company at large. All details relating to financial and commercial transactions where the Directors may have a pecuniary interest are provided to the Board and the interested Directors neither participate in the discussion nor vote on such matters.

The Company complied with the statutory provisions, rules and regulations, and in the last three years, no strictures or penalties were imposed on the Company by any statutory authority.

#### 6. Shareholders' information

#### 6.1 General Body meetings

#### 6.1.1 Location and time where the last three AGMs were held:

Year	Location	Date	Time
2020-21	O-16, East site offices, Atul 396 020, Gujarat, India	September 30, 2021	03:30 pm
2021-22	O-16, East site offices, Atul 396 020, Gujarat, India	August 24, 2022	03:30 pm
2022-23	O-16, East site offices, Atul 396 020, Gujarat, India	August 22, 2023	03:30 pm

#### 6.1.2 Special resolutions passed in the previous three AGMs: yes

#### 6.1.3 Resolutions passed through postal ballot: nil

#### 6.2 Annual General Meeting 2023

Details of the 4<sup>th</sup> AGM are as under:

Year	Location	Date	Time
2023-24	O-16, East site offices, Atul 396 020, Gujarat, India	August 23, 2024	03:30 pm

As required, particulars of the Directors seeking reappointment | appointment are given in the Notice of the AGM.

#### 6.3 Financial year

April 01 to March 31

#### 6.4 Location of plant

GIDC, Ankleshwar 393 002, Gujarat, India

#### 6.5 Address for correspondence

O-16, East site offices, Atul 396 020, Gujarat, India E-mail address: amal\_speciality@atul.co.in

#### 6.6 Tentative Board meeting dates for consideration of results for 2024-25

No.	Particulars	Dates
1.	First quarter results	July 10, 2024
2.	Second quarter and half-yearly results	October 17, 2024
3.	Third quarter results	January 16, 2025
4.	Fourth quarter and annual results	April 17, 2025

For Amal Speciality Chemicals Ltd

(Rajeev Kumar)

Atul April 18, 2024 **Director** DIN: 07731459

Amal Speciality Chemicals Ltd | Annual Report 2023-24

### **Notice**



Notice is hereby given that the 4<sup>th</sup> Annual General Meeting of the members of Amal Speciality Chemicals Ltd will be held on Friday, August 23, 2024, at 03:30 pm at O-16, East site offices, Atul 396 020, Gujarat, India to transact the following businesses:

#### Ordinary business

- 1. To receive, consider and adopt the audited Financial Statements of the Company for the financial year ended March 31, 2024, and the Reports of the Directors and the Auditors thereon.
- 2. To appoint a Director in place of Mr Rajeev Kumar (Director identification number: 07731459) who retires by rotation and being eligible, offers himself for reappointment.

#### Special business

3. To consider and, if thought fit, to pass with or without modifications, the following resolution as an ordinary resolution:

'RESOLVED THAT pursuant to the provisions of Sections 150, 152 of the Companies Act, 2013 and any other applicable provisions for the time being in force (including any statutory modification(s) or re-enactment thereof), Mr Abhay Jadeja (DIN: 03319142), in respect of whom the Company has received a Notice in writing from a Member proposing his candidature for the office of Director, be and is hereby appointed as a Non-executive Director, liable to retire by rotation'.

#### Notes:

- 1. A member entitled to attend and vote at the meeting, is entitled to appoint a proxy to attend and vote instead of himself | herself and the proxy need not be a member. A person can act as a proxy on behalf of not more than 50 members and holding in aggregate not more than 10% of the total share capital of the Company. In order that the appointment of a proxy is effective, the instrument appointing the proxy must be received at the registered office of the Company not later than 48 hours before the commencement of the meeting, that is, by 09:00 am on August 21, 2024.
- 2. Copies of the Balance Sheet, the Statement of Profit and Loss, the Directors' Report, the Auditor's Report and every other document required by law to be annexed or attached to the Balance Sheet for the financial year ending March 31, 2024, are annexed | attached.
- 3. The Register of Members and the Share Transfer Books of the Company will remain closed from August 10, 2024, to August 17, 2024 (both days inclusive).
- 4. The physical copies of the documents which are referred in this Notice and not attached will also be available at the registered office of the Company for inspection during normal business hours on working days. The members are entitled to receive communication in physical form (upon making a request for the same) by post, free of cost.
- 5. The Register of Directors and Key Managerial Personnel and their shareholding, maintained under the Companies Act, 2013, will be available for inspection by the members at the Annual General Meeting.

- 6. The members, desiring any information relating to the accounts, are requested to write to the Company at least seven days before the date of the Annual General Meeting (AGM) so as to enable the Management to keep the information ready and provide at the AGM.
- 7. At the ensuing Annual General Meeting, Mr Rajeev Kumar retires by rotation and being eligible offers himself for reappointment. The information or details pertaining to him are as under:

Name	Mr Rajeev Kumar
Date of birth	July 01, 1972
Brief résumé	Mr Rajeev Kumar is a Director since October 2020. Mr Kumar is also a Managing Director in Amal Ltd.
	Mr Kumar is currently the President – Bulk Chemicals and Intermediates Business, Atul Ltd.
	Mr Kumar holds a graduate degree in Pulp and Paper Technology from Indian Institute of Technology, Roorkee and also holds a postgraduate degree in Marketing Management from IGNOU.
Directorship in other companies	Public companies
	Amal Ltd - Managing Director
	Atul Products Ltd - Director
Membership in committees of other	Chairman of committee
companies	Nil
	Member of committee
	Amal Ltd - Corporate Social Responsibility Committee
	Amal Ltd - Stakeholders' Relationship Committee
Cessation from directorship of listed company in past three years	Nil
Relationship with other Directors	None
Number of shares held in the Company	Nil

8. Route map for the venue of the Annual General Meeting is given separately.

Registered office:

By order of the Board of Directors

O-16, East site offices Atul 396 020 Gujarat India

(Syamal De) **Director**DIN: 08963169

Corporate identity number: U24239GJ2020PLC117229

July 10, 2024



#### **Explanatory statement**

The following explanatory statement, as required by Section 102 of the Companies Act, 2013, sets out material facts, including the nature and concern or interest of the Directors in relation to the item number 3 mentioned in the accompanying Notice:

#### Item number 3

Subject to the approval of the shareholders, the Board appointed Mr Abhay Jadeja as an Additional Director. His brief résumé is given as follows:

Name	Mr Abhay Jadeja
Date of birth	December 26, 1982
Brief résumé	Mr Abhay Jadeja is a Director in the Company since May 2024.  Mr Jadeja is a Managing Partner in Jadeja & Satiya, Advocates, a partnership firm.  Mr Jadeja holds graduate degree in law from the University of Mumbai.
Directorship in other companies	Nil
Membership in committees of other companies	Nil
Cessation from directorship of listed company in past three years	Nil
Relationship with other Directors	None
Number of shares held in the Company	Nil

The Board considers that his association will be of immense benefit to the Company. Accordingly, the Board recommends the resolution in item number 3 in relation to the appointment of Mr Abhay Jadeja as the Director, for approval by the members.

#### Memorandum of interest

None of the other Directors or Key Managerial Personnel of the Company and their relatives concerned or interested, financially or otherwise, in the said resolution.

Registered office:

By order of the Board of Directors

O-16, East site offices Atul 396 020 Gujarat India (Syamal De) **Director**DIN: 08963169

Corporate identity number: U24239GJ2020PLC117229

July 10, 2024



### Independent Auditor's Report

To the members of Amal Speciality Chemicals Ltd

#### Report on the audit of the Financial Statements

#### Opinion

- 01. We have audited the accompanying Financial Statements of Amal Speciality Chemicals Ltd (the Company) which comprise the Balance Sheet as at March 31, 2024, the Statement of Profit and Loss (including other comprehensive income), the Statement of Cash Flows and the Statement of changes in equity for the year then ended, notes to the Financial Statements and a summary of significant accounting policies and other explanatory information.
- 02. In our opinion and to the best of our information and according to the explanations given to us, the aforesaid Financial Statements give the information required by the Companies Act, 2013 (the Act) in the manner so required and give a true and fair view in conformity with the Indian Accounting Standards prescribed under section 133 of the Act read with the Companies (Indian Accounting Standards) Rules, 2015, as amended, (the Act) and other accounting principles generally accepted in India, of the state of affairs of the Company as at March 31, 2024, and its loss, total comprehensive loss, its cash flows and the changes in equity for the year ended on that date.

#### Basis for opinion

03. We conducted our audit of the Financial Statements in accordance with the Standards on Auditing (SAs) specified under Section 143(10) of the Act and other applicable authoritative pronouncements issued by the Institute of Chartered Accountants of India. Our responsibilities under those Standards are further described in the Auditor's Responsibilities for the Audit of the Financial Statements section of our report. We are independent of the Company in accordance with the Code of Ethics issued by the Institute of Chartered Accountants of India (ICAI) together with the independence requirements that are relevant to our audit of the Financial Statements under the provisions of the Act and the Rules made thereunder, and we have fulfilled our other ethical responsibilities in accordance with these requirements and the ICAI's Code of Ethics. We believe that the audit evidence

we have obtained is sufficient and appropriate to provide a basis for our audit opinion on the Financial Statements.

### Information other than the Financial Statements and Auditors' Report thereon

- 04. The Management and the Board of Directors of the Company are responsible for the other information. The other information comprises the information included in the Directors' Report and Management Discussion and Analysis but does not include the Financial Statements and our Auditor's Report thereon.
- 05. Our opinion on the Financial Statements does not cover the other information and we do not express any form of assurance conclusion thereon.
- 06. In connection with our audit of the Financial Statements, our responsibility is to read the other information and, in doing so, consider whether the other information is materially inconsistent with the Financial Statements or our knowledge obtained in the audit or otherwise appears to be materially misstated.
- 07. If, based on the work we have performed, we conclude that there is a material misstatement of this other information, we are required to report that fact. We have nothing to report in this regard.

# Responsibility of Management and those charged with governance for the Consolidated Financial Statements

08. The Board of Directors of the Company is responsible for the matters stated in Section 134(5) of the Act with respect that the preparation of these Financial Statements that give a true and fair view of the financial position and financial performance, including other comprehensive income, cash flows and changes in equity of the Company in accordance with the Ind AS and accounting principles generally accepted in India. The Board of Directors of the Company is also responsible for maintenance of adequate accounting records in accordance with the provisions of the Act for safeguarding the assets of the Company and for preventing



and detecting frauds and other irregularities, selection and application of appropriate accounting policies, making judgements and estimates that are reasonable and prudent, and design, implementation and maintenance of adequate internal financial controls, that were operating effectively for ensuring the accuracy and completeness of the accounting records, relevant to the preparation and presentation of the Financial Statements that give a true and fair view and are free from material misstatement, whether due to fraud or error.

- 09. In preparing the Financial Statements, the Board of Directors is responsible for assessing the ability of the Company to continue as a going concern, disclosing, as applicable, matters related to going concern and using the going concern basis of accounting unless the Management either intends to liquidate the Company or to cease operations, or has no realistic alternative but to do so.
- 10. The Board of Directors are responsible for overseeing the financial reporting process of the Company.

### Auditor's responsibility for the audit of the Financial Statements

- 11. Our objectives are to obtain reasonable assurance about whether the Financial Statements as a whole are free from material misstatement, whether due to fraud or error and to issue an Auditor's Report that includes our opinion. Reasonable assurance is a high level of assurance, but is not a guarantee that an audit conducted in accordance with SAs will always detect a material misstatement when it exists. Misstatements can arise from fraud or error and are considered material if, individually or in the aggregate, they can reasonably be expected to influence the economic decisions of users taken on the basis of these Financial Statements.
- 12. As part of an audit in accordance with SAs, we exercise professional judgement and maintain professional scepticism throughout the audit. We also:
  - a) Identify and assess the risks of material misstatement of the Financial Statements, whether due to fraud or error, design and perform audit procedures responsive to

those risks, and obtain audit evidence that is sufficient and appropriate to provide a basis for our opinion. The risk of not detecting a material misstatement resulting from fraud is higher than for one resulting from error, as fraud may involve collusion, forgery, intentional omissions, misrepresentations, or the override of internal control.

- b) Obtain an understanding of internal financial control relevant to the audit in order to design audit procedures that are appropriate in the circumstances. Under Section 143(3) (i) of the Companies Act, 2013, we are also responsible for expressing our opinion on whether the company has an adequate internal financial controls system in place and the operating effectiveness of such controls.
- Evaluate the appropriateness of accounting policies used and the reasonableness of accounting estimates and related disclosures made by the Management.
- Conclude on the appropriateness of use of the going concern basis of accounting by the Management and based on the audit evidence obtained, whether a material uncertainty exists related to events or conditions that may cast significant doubt on the ability of the Company to continue as a going concern. If we conclude that a material uncertainty exists, we are required to draw attention in our Auditor's Report to the related disclosures in the Financial Statements or if such disclosures are inadequate, to modify our opinion. Our conclusions are based on the audit evidence obtained up to the date of our Auditor's Report, However, future events or conditions may cause the Company to cease to continue as a going concern.
- e) Evaluate the overall presentation, structure and content of the Financial Statements, including the disclosures, and whether the Financial Statements represent the underlying transactions and events in a manner that achieves fair presentation.

Materiality is the magnitude of misstatements in the Financial Statements that individually or in aggregate, make it probable that the economic decisions of a reasonably knowledgeable user of the Financial Statements may be influenced. We consider quantitative materiality and qualitative factors in i) planning the scope of our audit work and ii) to evaluate the effect of any identified misstatements in the Financial Statements

We communicate with those charged with governance regarding, among other matters, the planned scope and timing of the audit and significant audit findings, including any significant deficiencies in internal control that we identify during our audit.

We also provide those charged with governance with a statement that we have complied with relevant ethical requirements regarding independence, and to communicate with them all relationships and other matters that may reasonably be thought to bear on our independence, and where applicable, related safeguards.

#### Report on other legal and regulatory requirements

- 13. As required by Section 143 (3) of the Act, based on our audit we report that:
  - a) We have sought and obtained all the information and explanations, which to the best of our knowledge and belief were necessary for the purposes of our audit.
  - b) In our opinion, proper books of account as required by law have been kept by the Company so far as it appears from our examination of those books.
  - c) The Balance Sheet, the Statement of Profit and Loss including other comprehensive income, the Statement of Cash Flows and the Statement of changes in equity dealt with by this Report are in agreement with the books of account.
  - d) In our opinion, the aforesaid Financial Statements comply with Ind AS specified under Section 133 of the Act.
  - e) On the basis of the written representations received from the Directors as on March 31, 2024, taken on record by the Board of Directors, none of the Directors is disqualified as on March 31, 2024, from being appointed as a Director in terms of Section 164 (2) of the Act.

- f) The modification relating to the maintenance of accounts and other matters connected therewith, is as stated in paragraph (b) above
- g) With respect to the adequacy of the internal financial controls over financial reporting of the Company and the operating effectiveness of such controls, refer to our separate report in Annexure A. Our report expresses an unmodified opinion on the adequacy and operating effectiveness of the internal financial controls over financial reporting of the Company.
- h) With respect to the other matters to be included in the Auditor's Report in accordance with the requirements of Section 197(16) of the Act, as amended, in our opinion and to the best of our information and according to the explanations given to us, the remuneration paid by the Company to its Directors during the year is in accordance with the provisions of Section 197 of the Act.
- i) With respect to the other matters to be included in the Auditors' Report in accordance with Rule 11 of the Companies (Audit and Auditors) Rules, 2014, as amended in our opinion and to the best of our knowledge and belief and according to the information and explanations given to us:
  - The Company does not have any pending litigations which will impact its financial position.
  - The Company did not have any material foreseeable losses on longterm contracts, including derivative contracts.
  - iii) There were no amounts that were required to be transferred to the Investor Education and Protection Fund by the Company during the year ended, March 31, 2024.
  - iv) a) The Management has represented that, to the best of its knowledge and belief, no funds (which are material either individually



or in the aggregate) have been advanced or loaned or invested (either from borrowed funds or share premium or any other sources or kind of funds) by the Company to or in any other person or entity, including foreign entity (intermediaries), with the understanding, whether recorded in writing otherwise. that intermediary shall, whether, directly or indirectly lend or invest in other persons or entities identified in any manner whatsoever by or on behalf of the Company (ultimate beneficiaries) provide any quarantee, security or the like on behalf of the ultimate beneficiaries.

- b) The Management has represented, that, to the best of its knowledge and belief, no funds (which are material either individually or in the aggregate) have been received by the Company from any person or entity, including foreign entity (funding parties). the understanding, whether recorded in writing or other wise, that the Company shall, whether, directly or indirectly, lend or invest in other persons or entities identified in any manner whatsoever by or on behalf of the funding party (ultimate beneficiaries) or provide any quarantee, security or the like on behalf of the ultimate beneficiaries.
- c) Based on the audit procedures that have been considered reasonable and appropriate in the circumstances performed by us and those performed by the Auditors of the subsidiary companies, which are

incorporated in India, whose Financial Statements have been audited under the Act, nothing has come to our or other Auditor's notice that has caused us or the other Auditors to believe that the representations under Subclause (i) and (ii) of Rule 11(e), as provided under (a) and (b) above, contain any material misstatement.

- 14. The Company did not propose a dividend for the previous year and has not declared any interim dividend during the year and until the date of this report. Hence, no reporting is applicable with regard to compliance with Section 123.
- 15. Based on our examination which included test checks, the Company has used accounting software for maintaining its books of account for the year ended, March 31, 2024, which has a feature of recording audit trail (edit log) facility and the same has operated throughout the year for all relevant transactions recorded in the software, except that in respect of aforesaid accounting software, audit trail was not enabled at the database level to log any direct data changes.

Further, during the course of our audit, we did not come across any instance of audit trail feature being tampered with, in respect of aforesaid of accounting software for which the audit trail feature was operating. (Refer Note 28.15 to the Financial Statements).

16. As required by the Companies (Auditor's Report) Order, 2020 (the Order) issued by the Central Government in terms of Section 143(11) of the Act, we give in Annexure B, a statement on the matters specified in paragraphs 3 and 4 of the Order.

#### For Deloitte Haskins & Sells LLP

Chartered Accountants Firm registration number: 117366W | W-100018

Ketan Vora

Mumbai Membership number: 100459 April 19, 2024 UDIN: 24100459BKFART5068

### Annexure A to the Independent Auditor's Report

Referred to in paragraph 13 (f) under 'Report on other legal and regulatory requirements' of our report of even date to the members of Amal Speciality Chemicals Ltd on the Financial Statements as of and for the year that ended on March 31, 2024.

Report on the internal financial controls under Clause of Sub-section 3 of Section 143 of the Companies Act, 2013.

#### Opinion

We have audited the internal financial controls with reference to the Financial Statements of Amal Speciality Chemicals Ltd (the Company) as of March 31, 2024 in conjunction with our audit of the Financial Statements of the Company for the year ended on that date.

### Management's responsibility for internal financial controls

The Management of the Company is responsible for establishing and maintaining internal financial controls based on the internal control over financial reporting criteria established by the Company considering the essential components of internal control stated in the Guidance Note on Audit of Internal Financial Controls Over Financial Reporting (the Guidance Note) issued by the Institute of Chartered Accountants of India (ICAI). These responsibilities include the design, implementation and maintenance of adequate internal financial controls that were operating effectively for ensuring the orderly and efficient conduct of its business, including adherence to the policies the safeguarding of its assets, the prevention and detection of frauds and errors, the accuracy and completeness of the accounting records, and the timely preparation of reliable financial information, as required under the Companies Act, 2013.

#### Auditor's responsibility

 Our responsibility is to express an opinion on the internal financial controls of the Company over financial reporting based on our audit. We conducted our audit in accordance with the

- Guidance Note and the Standards on Auditing deemed to be prescribed under Section 143(10) of the Companies Act, 2013, to the extent applicable to an audit of internal financial controls, both applicable to an audit of internal financial controls and both issued by ICAI. Those Standards and the Guidance Note require that we comply with ethical requirements and plan and perform the audit to obtain reasonable assurance about whether adequate internal financial controls over financial reporting were established and maintained and if such controls operated effectively in all material respects.
- 2. Our audit involves performing procedures to obtain audit evidence about the adequacy of the internal financial controls system over financial reporting and their operating effectiveness. Our audit of internal financial controls over financial reporting included obtaining an understanding of internal financial controls over financial reporting, assessing the risk that a material weakness exists, and testing and evaluating the design and operating effectiveness of internal controls based on the assessed risk. The procedures selected depend on the Auditor's judgement, including the assessment of the risks of material misstatement of the Financial Statements, whether due to fraud or error.
- We believe that the audit evidence we have obtained is sufficient and appropriate to provide a basis for our audit opinion on the internal financial controls system over financial reporting of the Company.

### Meaning of internal financial controls with reference to Financial Statements

4. The internal financial controls with reference to the Financial Statements of a company is a process designed to provide reasonable assurance regarding the reliability of financial reporting and the preparation of Financial Statements for external purposes in accordance



with generally accepted accounting principles. The internal financial controls with reference to the Financial Statements of a company include those policies and procedures that:

- i) pertain to the maintenance of records that, in reasonable detail, accurately and fairly reflect the transactions and dispositions of the assets of the Company.
- ii) provide reasonable assurance that transactions are recorded as necessary to permit preparation of Financial Statements in accordance with generally accepted accounting principles and that receipts and expenditures of the Company are being made only in accordance with authorisations of Management and Directors of the Company, and
- iii) provide reasonable assurance regarding prevention or timely detection of unauthorised acquisition, use, or disposition of the assets of the Company that might have a material effect on the Financial Statements

## Inherent limitations of internal financial controls over financial reporting

Because of the inherent limitations of internal financial controls with reference to the Financial

Statements, including the possibility of collusion or improper management override of controls, material misstatements due to error or fraud may occur and not be detected. Also, projections of any evaluation of the internal financial controls over financial reporting to future periods are subject to the risk that the internal financial control with reference to the Financial Statements may become inadequate because of changes in conditions, or that the degree of compliance with the policies or procedures may deteriorate.

#### Opinion

In our opinion, to the best of our information and according to the explanations given to us, the Company has, in all material respects, an adequate internal financial controls system over financial reporting and such internal financial controls with reference to the Financial Statements were operating effectively as at March 31, 2024, based on the internal financial controls with reference to the Financial Statements established by the Company considering the essential components of internal control stated in the Guidance Note issued by ICAI.

#### For Deloitte Haskins & Sells LLP

Chartered Accountants
Firm registration number: 117366W | W-100018

Ketan Vora

**Partner** 

Mumbai Membership number: 100459 April 19, 2024 UDIN: 24100459BKFART5068

### Annexure B to the Independent Auditor's Report

Referred to in paragraph 13 under 'Report on other legal and regulatory requirements' section of our report of even date.

To the best of our information and explanations provided to us by the Company and the books of account and records examined by us in the normal course of audit, we state that:

- 01. a) In respect of the property, plant and equipment and intangible assets of the Company:
  - i) The Company has maintained proper records showing full particulars, including quantitative details and situation of property, plant and equipment, capital work-in-progress, and relevant details of right-of-use asset.

02.

- ii) The Company has maintained proper records showing full particulars of intangible assets.
- The Company has a program of b) verification of property, plant and equipment, capital work-in-progress and right-to-use asset so as to cover all the items once every three years which, in our opinion, is reasonable having regard to the size of the Company and the nature of its assets. Pursuant to the program, no such assets were due for physical verification during the year. Since no physical verification of property, plant and equipment, capital work-in-progress and rightto-use asset was due during the year the question of reporting on material discrepancies noted on verification does not arise.
- c) The Company does not have any immovable properties other than properties where the Company is the lessee, and the lease agreements are duly executed in favour of the lessee and hence reporting under clause (i)(c) of the Order is not applicable.

- d) The Company has not revalued any of its property, plant and equipment (including right-of-use assets) during the year.
- e) No proceedings have been initiated during the year or are pending against the Company as at March 31, 2024 for holding any benami property under the Benami Transactions (Prohibition) Act, 1988 (as amended in 2016) and Rules made thereunder.
- a) The inventories except goods-in-transit, were physically verified during the year by the Management at reasonable intervals. In our opinion and based on information and explanations given to us, the coverage and procedure of such verification by the Management is appropriate having regard to the size of the Company and the nature of its operations. For goods in transit, the goods have been received subsequent to the year end. No discrepancies of 10% or more in the aggregate for each class of inventories were noticed on such physical verification of inventories when compared with the books of account.
  - b) According to the information and explanations given to us, the Company has been sanctioned working capital limits in excess of ₹ 5 crores during the year from banks on the basis of the security of current assets. In our opinion and according to the information and explanations given to us, the quarterly returns or statements comprising (stock statements, book debt statements, statements on ageing analysis of the debtors, and other stipulated financial information) filed by the Company with such banks or financial institutions are in agreement with the unaudited books of account of the Company of the respective quarters.



- 03. The Company has not made any investments in, provided any guarantee or security, and granted any loans or advances in the nature of loans, secured or unsecured, to companies, firms, Limited Liability Partnerships or any other parties during the year, and hence reporting under clause (iii) of the Order is not applicable.
- 04. In our opinion, and according to the information and explanation given to us, the Company has not granted any loans or made investments covered under the provisions of Section 185 of the Companies Act 2013. The Company has complied with the provisions of Sections 186 of the Companies Act, 2013 as applicable.
- 05. According to the information and explanations given to us, the Company has not accepted any deposits or amounts which are deemed to be deposits. Hence, reporting under Clause (v) of the Order is not applicable.
- 06. The maintenance of cost records has not been specified by the Central Government under Section 148(1) of the Companies Act, 2013.
- 07. According to the information and explanations given to us, in respect of statutory dues:
  - a) The Company has generally been regular in depositing undisputed statutory dues of the year, including goods and service tax, provident fund, employees' state insurance, income tax, customs duty, cess and other material statutory dues applicable to it to the appropriate authorities.

There were no undisputed amounts payable in respect of goods and service tax, provident fund, employees' state insurance, income tax, cess and other material statutory dues in arrears as at March 31, 2024, for a period of more than six months from the date they became payable.

b) There are no statutory dues referred in sub-clause (a) above which have not

been deposited on account of disputes as on March 31, 2024.

- 08. There were no transactions relating to previously unrecorded income that were surrendered or disclosed as income in the tax assessments under the Income Tax Act, 1961 (43 of 1961) during the year.
- 09. a) In our opinion, the Company has not defaulted in the repayment of loans or other borrowings or in the payment of interest thereon to any lender during the year.
  - b) The Company has not been declared a willful defaulter by any bank or financial institution or government or any government authority.
  - c) The Company has not taken any term loan during the year and there are no unutilised term loans at the beginning of the year and hence, reporting under Clause (ix)(c) of the Order is not applicable.
  - d) On an overall examination of the financial statements of the Company, funds raised on short-term basis have, prima facie, not been used during the year for long term purposes by the Company.
  - e) The Company did not have any subsidiary or associate or joint venture during the year and hence, reporting under clause (ix) (e) of the order is not applicable to the Company.
- 10. a) The company has not raised moneys by the way of initial public offer or further public offer (including debt instruments) during the year and hence reporting under clause (x) (a) of the order is not applicable.
  - b) The Company has made preferential allotment or private placement of shares during the year. For such allotment of shares, the Company has

complied with the requirements of Section 42 and 62 of the Companies Act, 2013, and the funds raised have been applied by the Company during the year for the purposes for which the funds were raised. The Company has not made any preferential allotment or private placement of (fully or partly or optionally) convertible debentures during the year.

- 11. a) To the best of our knowledge and according to the information and explanations given to us, no fraud by the Company and no material fraud on the Company has been noticed or reported during the year.
  - b) No report under Sub-section (12) of Section 143 of the Companies Act, 2013 has been filed in Form ADT-4 as prescribed under rule 13 of Companies (Audit and Auditors) Rules, 2014 with the Central Government, during the year.
  - As represented to us by the Management, there were no whistleblower complaints received by the Company during the year.
- 12. The Company is not a Nidhi Company and hence reporting under Clause (xii) of the Order is not applicable.
- 13. In our opinion and according to the information and explanations given to us the Company is in compliance with Sections 177 and 188 of the Companies Act, 2013 where applicable, for all transactions with the related parties and the details of related party transactions have been disclosed in the Financial statements etc. as required by the applicable accounting standards.
- 14. a) In our opinion, the Company has an adequate internal audit system commensurate with the size and the nature of its business.

- b) We have considered, the internal audit reports issued to the company during the year and covering the period upto February 2024 and the internal audit for the month of March 2024 will be covered in the next cycle falling due in the next financial year.
- 15. In our opinion, during the year, the Company has not entered into any non-cash transactions with its Directors or Directors of its subsidiary companies or persons connected with them and hence provisions of Section 192 of the Companies Act, 2013 are not applicable.
- 16. In our opinion, the Company is not required to be registered under Section 45-IA of the Reserve Bank of India Act, 1934. Hence, reporting under Clause (xvi)(a), (b) and (c) of the Order is not applicable.
- 17. The Company has not incurred cash losses during the financial year covered by our audit but had incurred cash losses of ₹ 11.25 crores in the immediately preceding financial year.
- 18. There has been no resignation of the Statutory Auditors of the Company during the year.
- 19. On the basis of the financial ratios, ageing and expected dates of realisation of financial assets and payment of financial liabilities, other information accompanying the Financial Statements and our knowledge of the Board of Directors and Management plans and based on our examination of the evidence supporting the assumptions, nothing has come to our attention, which causes us to believe that any material uncertainty exists as on the date of the Audit Report indicating that Company is not capable of meeting its liabilities existing at the date of Balance Sheet as and when they fall due within a period of one year from the Balance Sheet date. We, however, state that this is not an assurance as to the future viability of the Company. We further state that our reporting is based on the facts up to the date of the Audit Report and we neither give any guarantee nor any assurance that all liabilities



falling due within a period of one year from the Balance Sheet date, will get discharged by the Company as and when they fall due.

20. The Company was not having net worth of rupees five hundred crore or more, or turnover of rupees one thousand crore or more or a net profit of rupees five crore or more during the immediately preceding financial year and hence provisions of Section 135 of the Act are not applicable to the Company during the year. Accordingly, reporting under clause (xx) of the Order is not applicable for the year.

#### For Deloitte Haskins & Sells LLP

Chartered Accountants

Firm registration number: 117366W | W-100018

Ketan Vora

Partner

Mumbai Membership number: 100459 April 19, 2024 UDIN: 24100459BKFART5068

# Balance Sheet as at March 31, 2024

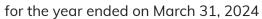
(₹ lakhs)

	Particulars	Note	As at March 31, 2024	As at March 31, 2023
AS	SETS			
1.	Non-current assets			
	a) Property, plant and equipment	2	7,782.28	8,242.14
<b>.</b>	b) Capital work-in-progress	2	62.46	83.70
<b>.</b>	c) Intangible assets	3	11.46	-
	d) Other non-current assets	4	30.91	448.23
	e) Income tax assets (net)	28.3	6.27	5.60
	f) Deferred tax assets	28.3	1.27	1.27
	Total non-current assets		7,894.65	8,780.94
2.				
	a) Inventories	5	167.11	181.51
	b) Financial assets			
	i) Trade receivables	6	232.58	220.57
	ii) Cash and cash equivalents	7	46.19	25.87
	iii) Other financial assets	8	70.80	_
	c) Other current assets	4	666.41	915.52
	Total current assets		1,183.09	1,343.47
	Total assets		9,077.74	10,124.41
EQ	UITY AND LIABILITIES			
	Equity			
	a) Equity share capital	9	771.90	771.90
	b) Other equity	10	3,371.69	2,204.74
	Total equity		4,143.59	2,976.64
<b>.</b>	Liabilities			
1.				
<b>.</b>	a) Other financial liabilities			
	i) Borrowings	11	3,540.11	4,633.93
	ii) Lease liability	12	341.75	361.06
	b) Provisions	13	5.64	2.76
	Total non-current liabilities		3,887.50	4,997.75
2.				
	a) Financial liabilities			
	i) Borrowings	11	521.41	1,321.18
	ii) Lease liability	12	27.78	-
	iii) Trade payables			
	Total outstanding dues of			
	a) Micro-enterprises and small enterprises	14	73.42	9.05
	b) Creditors other than micro-enterprises and small enterprises	14	215.24	239.57
	iv) Other financial liabilities	15	190.15	541.71
	b) Contract liabilities	16	5.17	28.59
	c) Other current liabilities	17	12.51	9.46
	d) Provisions	13	0.97	0.46
	Total current liabilities		1,046.65	2,150.02
	Total liabilities		4,934.15	7,147.77
	Total equity and liabilities		9,077.74	10,124.41

The accompanying Notes 1-28 form an integral part of the Financial Statements.

In terms of our report attached  For Deloitte Haskins & Sells LLP  Chartered Accountants		For and on behalf of	the Board of Directors
Ketan Vora	Rajeev Kumar <b>Director</b>	Yogesh Vyas <b>Director</b>	Ankit Mankodi <b>Director</b>
Partner	(DIN: 07731459)	(DIN: 08914578)	(DIN: 08914579)
Mumbai			Mumbai
April 19, 2024			April 18, 2024

## Statement of Profit and Loss





(₹ lakhs)

			( /
Particulars	Note	2023-24	2022-23
INCOME			
Revenue from operations	18	5,785.85	2,305.86
Other income	19	0.56	0.07
Total income		5,786.41	2,305.93
EXPENSES			
Cost of materials consumed	20	3,139.67	2,058.63
Changes in inventories of finished goods	21	25.52	(32.87)
Power, fuel and water	22	493.25	410.74
Repairs and maintenance	23	317.97	49.52
Employee benefit expenses	24	266.38	109.69
Finance costs	25	604.07	586.30
Depreciation and amortisation expenses	26	763.70	529.78
Other expenses	27	370.22	248.95
Total expenses		5,980.78	3,960.74
Loss before tax		(194.37)	(1,654.81)
Tax expense			
Current tax	28.3	-	-
Deferred tax	28.3	-	-
Total tax expense		-	-
Loss for the year		(194.37)	(1,654.81)
Other comprehensive income			
Items that will not be reclassified to profit   loss			
Remeasurement gain   (loss) on defined benefit plans (net of tax)		(0.66)	-
Other comprehensive income   (expense), net of tax		(0.66)	-
Total comprehensive income   (expense) for the year		(195.03)	(1,654.81)
Earnings per equity share of ₹ 10 each			
Basic earnings (₹)	28.8	(2.52)	(33.00)
Diluted earnings (₹)	28.8	(2.52)	(33.00)

The accompanying Notes 1-28 form an integral part of the Financial Statements.

In terms of our report attached  For Deloitte Haskins & Sells LLP  Chartered Accountants		For and on behalf of t	the Board of Directors
Ketan Vora Partner	Rajeev Kumar <b>Director</b> (DIN: 07731459)	Yogesh Vyas <b>Director</b> (DIN: 08914578)	Ankit Mankodi <b>Director</b> (DIN: 08914579)

 Mumbai
 Mumbai

 April 19, 2024
 April 18, 2024

# Statement of changes in equity for the year ended on March 31, 2024

## **Equity share capital**

(₹ lakhs)

Particulars	Note	Amount
As at March 31, 2022		500.00
Changes in equity share capital during the year		271.90
As at March 31, 2023		771.90
Changes in equity share capital during the year		-
As at March 31, 2024	8	771.90

## Other equity

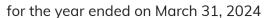
(₹ lakhs)

Particulars	Reserves ar	nd surplus	Equity component	Total other	
	Security premium	Retained earnings	of non-cumulative redeemable preference shares	equity	
As at March 31, 2022	-	(64.33)	-	(64.33)	
Loss for the year	-	(1,654.81)	-	(1,654.81)	
Addition during the year	2,728.24	-	1,221.89	3,950.13	
Share issue expenses, net of tax	(26.25)	-	-	(26.25)	
As at March 31, 2023	2,701.99	(1,719.14)	1,221.89	2,204.74	
Loss for the year	-	(194.37)	-	(194.37)	
Other comprehensive income	-	(0.66)	-	(0.66)	
Addition during the year	-	-	1,380.68	1,380.68	
Share issue expenses	(18.70)	-	-	(18.70)	
As at March 31, 2024	2,683.29	(1,914.17)	2,602.57	3,371.69	

The accompanying Notes 1-28 form an integral part of the Financial Statements.

In terms of our report attached		For and on behalf of	the Board of Directors
For Deloitte Haskins & Sells LLP Chartered Accountants			
Ketan Vora	Rajeev Kumar <b>Director</b>	Yogesh Vyas <b>Director</b>	Ankit Mankodi <b>Director</b>
Partner	(DIN: 07731459)	(DIN: 08914578)	(DIN: 08914579)
Mumbai			Mumbai
April 19, 2024			April 18, 2024

## Statement of Cash Flows





(₹ lakhs) **Particulars** 2023-24 2022-23 CASH FLOW FROM OPERATING ACTIVITIES Loss before tax (194.37)(1,654.81)Adjustments for: Depreciation and amortisation expense 763.70 529.78 Finance costs 604.07 586.30 Interest on fixed deposit (0.22)Income from investments in mutual funds measured at FVTPL (net) (0.05)Operating profit | (loss) before change in operating assets and 1.173.18 (538.78) liabilities Adjustments for: (Increase) | Decrease in inventories 14.40 (181.51)Increase in non-current and current assets 579.91 (197.68)Increase in non-current and current liabilities 43.05 327.41 Cash generated from | (used in) operations 1.810.54 (590.56)Income tax paid (4.58)(0.67)Net cash generated from I (used in) operating activities Α 1.809.87 (595.14)CASH FLOW FROM INVESTING ACTIVITIES Payments towards property, plant and equipment (including capital (646.67) (1,809.33)advances) Payments towards intangible assets (15.87)Interest received 0.22 0.05 Net cash used in investing activities В (1.809.28)(662.32)

## Statement of Cash Flows

for the year ended on March 31, 2024

			(₹ lakhs)
Particulars		2023-24	2022-23
C CASH FLOW FROM FINANCING ACTIVITIES			
Disbursements   (repayment) of term loan (net) <sup>1</sup>		(50.00)	4,997.14
Disbursement (repayment) of short term borrowings		(426.60)	848.01
Proceeds from Issue of preference shares		500.00	-
Repayments of term loan to bank		(629.99)	(2,802.96)
Share issue expenses		(18.70)	(26.25)
Payment of lease liabilities		(27.11)	-
Interest paid		(474.83)	(586.30)
Net cash used in financing activities	С	(1,127.23)	2,429.64
Net increase in cash and cash equivalents	A+B+C	20.32	25.22
Cash and cash equivalents at the beginning of the	year :	25.87	0.65
Cash and cash equivalents at the end of the year (	(refer Note 7)	46.19	25.87

¹During 2023-24, the borrowings aggregating ₹ 1,699 are converted into 1,69,90,000, 10.5% non-cumulative redeemable preference shares at ₹ 10 per share, amounting to ₹ 1,699 lakhs.

During 2022-23, the borrowings aggregating  $\mathbf{\xi}$  5,000.14 are converted into 27,19,000 equity shares at  $\mathbf{\xi}$  110.34 per share amounting to  $\mathbf{\xi}$  3,000.14 lakhs and 2,00,00,000, 10% non-cumulative redeemable preference shares at  $\mathbf{\xi}$  10 per share, amounting to  $\mathbf{\xi}$  2,000 lakhs.

- i) The above Statement of Cash Flows has been prepared under the 'Indirect Method' as set out in the Ind AS 7 on Statement of Cash Flows as notified under Companies (Indian Accounting Standards) Rules, 2015, as amended.
- ii) Reconciliation of changes in liabilities arising from financing activities

Particulars	2023-24	2022-23
Borrowing at the beginning of the year	5,955.11	7,134.95
(Repayment)   Disbursement	(1,987.26)	(1,179.84)
Interest expense	568.50	546.13
Interest paid	(474.83)	(546.13)
Borrowing as at the end of the year	4,061.52	5,955.11

The accompanying Notes 1-28 form an integral part of the Financial Statements.

In terms of our report attached  For Deloitte Haskins & Sells LLP  Chartered Accountants		For and on behalf of t	he Board of Directors
Ketan Vora Partner	Rajeev Kumar <b>Director</b> (DIN: 07731459)	Yogesh Vyas <b>Director</b> (DIN: 08914578)	Ankit Mankodi <b>Director</b> (DIN: 08914579)
Mumbai April 19, 2024			Mumbai April 18, 2024

## **Notes** to the Financial Statements



#### **Background**

Amal Speciality Chemicals Ltd (the Company) is a public company limited by shares, incorporated and domiciled in India. The Company is a subsidiary of Amal Ltd. Its registered office is located at O-16 East site offices, Atul, Valsad, Gujarat 396 020, India and its principal place of business is located at Ankleshwar 393 002, Gujarat, India.

The Company has been incorporated for the manufacturing of bulk chemicals such as Sulphuric acid and Oleum and their downstream products.

#### Note 1 Material accounting policies

This Note provides a list of the material accounting policies adopted by the Company in the preparation of these Financial Statements. These policies have been consistently applied to all the years presented, unless otherwise stated.

#### a) Statement of compliance

The Financial Statements comply in all material respects with Indian Accounting Standards (Ind AS) notified under Section 133 of the Companies Act, 2013 (the Act) read with Rule 3 of the Companies (Indian Accounting Standards) Rules, 2015 and other relevant provisions of the Act, as amended.

## b) Basis of preparation

i) Historical cost convention:

The Financial Statements have been prepared on a historical cost basis except for the following:

- a) Certain financial assets and liabilities (including derivative instruments): measured at fair value
- b) Defined benefit plans: plan assets measured at fair value
- ii) The Financial Statements have been prepared on accrual and going concern basis.
- The accounting policies are applied consistently to all the periods presented in the Financial Statements. All assets and liabilities have been classified as current or non-current as per the normal operating cycle of the Company and other criteria as set out in the Division II of Schedule III to the Companies Act, 2013. Based on the nature of products and the time between the acquisition of assets for processing and their realisation in cash and cash equivalents, the Company has ascertained its operating cycle as 12 months for the purpose of current or non-current classification of assets and liabilities.
- iv) Recent accounting pronouncements:

The Ministry of Corporate Affairs (MCA) notifies new standards or amendments to the existing standards. There is no such notification which will be applicable from April 01, 2024.

#### c) Foreign currency transactions

i) Functional and presentation currency:

Items included in the Financial Statements of the Company are measured using the currency of the primary economic environment in which the Company operates (functional currency). The Financial Statements of the Company are presented in Indian currency ( $\mathfrak{T}$ ), which is also the functional currency of the Company.

#### ii) Transactions and balances:

Foreign currency transactions are translated into the functional currency using the exchange rates at the dates of the transactions. Foreign exchange gain | (loss) resulting from the settlement of such transactions and the translation of monetary assets and liabilities denominated in foreign currencies at year-end exchange rates are generally recognised in the Statement of Profit and Loss, except that they are deferred in other equity if they relate to qualifying cash flow hedges. Foreign exchange differences regarded as an adjustment to borrowing costs are presented in the Statement of Profit and Loss, within finance costs. All other foreign exchange gain | (loss) are presented in the Statement of Profit and Loss on a net basis within other income.

Non-monetary items that are measured at fair value that are denominated in a foreign currency are translated using the exchange rates at the date when the fair value was determined. Translation differences in assets and liabilities carried at fair value are reported as part of the fair value gain | (loss). Non-monetary items that are measured in terms of historical cost in a foreign currency are not revalued.

#### d) Revenue recognition

i) Revenue from operations:

Revenue is recognised when control of goods is transferred to a customer in accordance with the terms of the contract. The control of the goods is transferred upon delivery to the customers either at the factory gate of the Company or a specific location of the customer or when the goods are handed over to the freight carrier, as per the terms of the contract. A receivable is recognised by the Company when the goods are delivered to the customer as this represents the point in time at which the right to consideration becomes unconditional, as only the passage of time is required before payment is due.

Revenue is measured based on the consideration to which the Company expects to be entitled as per contract with a customer. The consideration is determined based on the transaction price specified in the contract, net of the estimated variable consideration. Accumulated experience is used to estimate and provide for the variable consideration, using the expected value method and revenue is only recognised to the extent that it is highly probable that a significant reversal will not occur. Contracts with customers are for short-term, at an agreed price basis having a contracted credit period ranging up to 90 days. The contracts do not grant any rights of return to the customer.



Returns of goods are accepted by the Company only on an exception basis. Revenue excludes any taxes or duties collected on behalf of the government that are levied on sales such as goods and service tax.

#### ii) Other income

Interest income from financial assets is recognised using the effective interest rate method. The effective interest rate is the rate that exactly discounts estimated future cash receipts through the expected life of the financial asset to the gross carrying amount of a financial asset. When calculating the effective interest rate, the Company estimates the expected cash flows by considering all the contractual terms of the financial instrument (for example, prepayment, extension, call and similar options), but does not consider the expected credit losses.

Dividends are recognised in the Statement of Profit and Loss only when the right to receive payment is established; it is probable that the economic benefits associated with the dividend will flow to the Company and the amount of the dividend can be measured reliably.

#### e) Income tax

Income tax expense comprises current tax and deferred tax. Current tax is the tax payable on the taxable income of the current period based on the applicable income tax rates. Deferred income tax is recognised using the Balance Sheet approach. Deferred income tax assets and liabilities are recognised for deductible and taxable temporary differences arising between the tax base of assets and liabilities and their carrying amount.

The current income tax charge is calculated on the basis of the tax laws enacted or substantively enacted at the end of the reporting period. The Management periodically evaluates positions taken in tax returns with respect to situations in which applicable tax regulation is subject to interpretation. It establishes provisions where appropriate, on the basis of amounts expected to be paid to the tax authorities.

The Company has adopted the option available under Section 115 BAB of the Income Tax Act, 1961, hence Minimum Alternate Tax (MAT) is not applicable to the Company.

Deferred income tax is provided in full, on temporary differences arising between the tax bases of assets and liabilities and their carrying amounts. However, deferred tax liabilities are not recognised if they arise from the initial recognition of goodwill. Deferred income tax is also not accounted for if it arises from initial recognition of an asset or liability in a transaction other than a business combination that, at the time of the transaction, affects neither accounting profit | (loss) nor taxable profit | (tax loss). Deferred income tax is determined using tax rates (and laws) that have been enacted or substantively enacted by the Balance Sheet date and are expected to apply when the related deferred income tax asset is realised or the deferred income tax liability is settled.

Deferred tax assets are recognised for all deductible temporary differences and unused tax losses only if it is probable that future taxable amounts will be available to utilise those temporary differences and losses.

The Company considers reversals of deferred income tax liabilities, projected future taxable income and tax planning strategies in making the assessment of deferred tax liabilities and the realisability of deferred tax assets. Based on the level of historical taxable income and projections for future taxable income over the periods in which the deferred income tax assets are deductible, the Management believes that the Company will realise the benefits of those deductible differences.

Deferred tax assets and liabilities are offset when there is a legally enforceable right to offset current tax assets and liabilities and when the deferred tax balances relate to the same taxation authority. Current tax assets and tax liabilities are offset where the Company has a legally enforceable right to offset and intends either to settle on a net basis or to realise the asset and settle the liability simultaneously.

Current and deferred tax is recognised in profit or loss, except to the extent that it relates to items recognised in other comprehensive income or directly in equity. In this case, the tax is also recognised in other comprehensive income or directly in equity respectively.

The Company considered whether it has any uncertain tax positions based on past experience pertaining to income taxes, including those related to transfer pricing as per Appendix C to Ind AS 12. The Company has determined its tax position based on tax compliance and present judicial pronouncements and accordingly expects that its tax treatments will be accepted by the taxation authorities.

The Company determines whether to consider each uncertain tax treatment separately or together with one or more other uncertain tax treatments and uses the approach that better predicts the resolution of the uncertainty. The Company applies significant judgement in identifying uncertainties over income tax treatments.

#### f) Government grants

- i) Government grants are recognised at their fair value where there is a reasonable assurance that the grant will be received and the Company will comply with all the attached conditions.
- ii) Government grants relating to the purchase of property, plant and equipment are included in non-current liabilities as deferred income and are credited to profit or loss in proportion to depreciation over the expected lives of the related assets and presented within other income.
- iii) Government grants relating to income are deferred and recognised in the Statement of Profit and Loss over the period necessary to match them with the costs that they are intended to compensate and presented within other income.

#### g) Leases

#### As a lessee

The Company assesses whether a contract is, or contains a lease, at the inception of the contract. A contract is, or contains, a lease if the contract conveys the right to control the use of an identified asset for



a period of time in exchange for consideration. To assess whether a contract conveys the right to control the use of an identified asset, the Company assesses whether: i) the contract involves from the use of an identified asset, ii) the Company has substantially all of the economic benefits from the use of the asset through the period of the lease and iii) the Company has the right to direct the use of the asset.

At the commencement date of the lease, the Company recognises a right-of-use asset and a corresponding lease liability for all lease arrangements in which it is a lessee, except for short-term leases (leases with a term of twelve months or less), leases of low-value assets and for a contract where the lessee and lessor have the right to terminate a lease without permission from the other party with no more than an insignificant penalty. The lease expense of such short-term leases, low-value assets leases and cancellable leases, are recognised as an operating expense on a straight-line basis over the term of the lease.

At commencement date, lease liability is measured at the present value of the lease payments to be paid during the non-cancellable period of the contract, discounted using the incremental borrowing rate. The right-of-use assets is initially recognised at the amount of the initial measurement of the corresponding lease liability, lease payments made at or before commencement date less any lease incentives received and any initial direct costs.

Subsequently, the right-of-use asset is measured at cost less accumulated depreciation and any impairment losses. The lease liability is subsequently measured by increasing the carrying amount to reflect interest on the lease liability (using the effective interest rate method) and reducing the carrying amount to reflect the lease payments made. The right-of-use asset and lease liability are also adjusted to reflect any lease modifications or revised in-substance fixed lease payments.

#### As a lessor

Leases for which the Company is a lessor are classified as finance or operating leases. Whenever the terms of the lease substantially transfer all the risks and rewards of ownership to the lessee, the contract is classified as a finance lease. All other leases are classified as operating leases.

Income from operating leases where the Company is a lessor is recognised as income on a straight-line basis over the lease term unless the receipts are structured to increase in line with expected general inflation to compensate for the expected inflationary cost increases. The respective leased assets are included in the Balance Sheet based on their nature. Leases of property, plant and equipment where the Company as a lessor has substantially transferred all the risks and rewards are classified as finance lease. Finance leases are capitalised at the inception of the lease at the fair value of the leased property or, if lower, the present value of the minimum lease payments. The corresponding rent receivables, net of interest income, are included in other financial assets. Each lease receipt is allocated between the asset and interest income. The interest income is recognised in the Statement of Profit and Loss over the lease period so as to produce a constant periodic rate of interest on the remaining balance of the asset for each period.

Under combined lease agreements, land and building are assessed individually.

#### h) Property, plant and equipment

Freehold land is carried at historical cost. All other items of property, plant and equipment are stated at acquisition cost net of accumulated depreciation and accumulated impairment losses, if any. Historical cost includes expenditure that is directly attributable to the acquisition of the items. Acquisition cost may also include transfers from the equity of any gains or losses on qualifying cash flow hedges of foreign currency purchases of property, plant and equipment.

Subsequent costs are included in the carrying amount of the asset or recognised as a separate asset, as appropriate, only when it is probable that future economic benefits associated with the item will flow to the Company and the cost of the item can be measured reliably. All other repairs and maintenance expenses are charged to the Statement of Profit and Loss during the period in which they are incurred.

Spare parts, stand-by equipment and servicing equipment are recognised as property, plant and equipment if they are held for use in the production or supply of goods or services, for rental to others, or for administrative purposes and are expected to be used during more than one period.

An item of property, plant and equipment and any significant part initially recognised is derecognised upon disposal or when no future economic benefits are expected from its use or disposal. Any gain or loss arising on de-recognition of an item of PPE is determined as the difference between the net disposal proceeds and the carrying amount of the asset and is recognised in the Statment of Profit and Loss.

#### Depreciation methods, estimated useful lives and residual value

The charge in respect of periodic depreciation is derived after determining an estimate of expected useful life and the expected residual value of the assets at the end of its useful life. The lives are based on historical experience with similar assets as well as anticipation of future events, which may impact their lives.

Depreciation is provided on a pro-rata basis on the straight-line method from the date of acquisition | installation till the date the assets are sold or disposed. Estimated useful life of the assets are as follows:

Asset category	Estimated useful life
Buildings	5 to 60 years
Plant and equipment	3 to 20 years
Vehicles	6 to 10 years
Office equipment and furniture	3 to 10 years

Right-of-use are depreciated over their expected useful lives on the same basis as own assets. However, when there is no reasonable certainty that ownership will be obtained by the end of the lease term, assets



are depreciated over the shorter of the lease term and their useful lives.

#### i) Capital work-in-progress

The cost of property, plant and equipment under construction at the reporting date is disclosed as 'Capital work-in-progress.' The cost comprises purchase price, borrowing cost if capitalisation criteria are met and directly attributable cost of bringing the asset to its working condition for the intended use. Any trade discount and rebates are deducted in arriving at the purchase price. Advances paid for the acquisition | construction of property, plant and equipment which are outstanding at the Balance Sheet date are classified under the 'Capital Advances'.

#### j) Intangible assets

Computer software includes enterprise resource planning application and other costs relating to such software that provide significant future economic benefits. These costs comprise license fees and the cost of system integration services.

Development expenditure qualifying as an intangible asset, if any, is capitalised, to be amortised over the economic life of the product | patent.

Computer software cost is amortised over a period of three years using the straight-line method.

#### k) Impairment

The carrying amount of assets are reviewed at each Balance Sheet date to assess if there is any indication of impairment based on internal | external factors. An impairment loss on such assessment is recognised wherever the carrying amount of an asset exceeds its recoverable amount. The recoverable amount of the assets is the net selling price or value in use, whichever is higher. While assessing value in use, the estimated future cash flows are discounted to the present value by using weighted average cost of capital. A previously recognised impairment loss is further provided or reversed depending on changes in the circumstances and to the extent that the carrying amount of the assets does not exceed the carrying amount that will be determined if no impairment loss had previously been recognised.

#### I) Cash and cash equivalents

Cash and cash equivalents include cash in hand, demand deposits with bank and other short-term (three months or less from the date of acquisition), highly liquid investments that are readily convertible into cash and which are subject to an insignificant risk of changes in value.

#### m) Statement of cash flows

Cash flows are reported using the indirect method, whereby profit for the period is adjusted for the effects of transactions of a non-cash nature, any deferrals or accruals of past or future operating cash receipts or payments and items of income or expenses associated with investing or financing cash flows. The cash generated from | (used) in operating, investing and financing activities of the Company are segregated.

#### n) Trade receivables

Trade receivables are recognised at the amount of transaction price (net of variable consideration) when the right to consideration becomes unconditional. These assets are held at amortised cost, using the effective interest rate (EIR) method where applicable, less provision for impairment based on expected credit loss. Trade receivables overdue more than 180 days are considered in which there is a significant increase in credit risk.

#### o) Trade and other payables

These amounts represent liabilities for goods and services provided to the Company prior to the end of the financial year which are unpaid. Trade and other payables are presented as current liabilities unless payment is not due within 12 months from the reporting date. They are recognised initially at their fair value and subsequently measured at amortised cost using the EIR method.

#### p) Inventories

Inventories are stated at cost or net realisable value, whichever is lower. Cost is determined on periodic moving weighted average basis.

The net realisable value represents the estimated selling price for inventories less all estimated costs of completion and costs necessary to effect the sale.

Cost comprises all costs of purchase, costs of conversion and other costs incurred in bringing the inventory to the present location and condition.

Due allowances are made for slow moving | non-moving, defective and obsolete inventories based on estimates made by the Company.

Items such as spare parts, stand-by equipment and servicing equipment that are not plant and machinery get classified as inventory.

#### q) Investments and other financial assets

#### Classification and measurement:

The Company classifies its financial assets in the following measurement categories:

- i) those to be measured subsequently at fair value (either through other comprehensive income, or through profit or loss)
- ii) those measured at amortised cost

The classification depends on the business model of the Company for managing financial assets and the contractual terms of the cash flows.

For assets measured at fair value, gains and losses will either be recorded in profit or loss or other comprehensive income. For investments in debt instruments, this will depend on the business model in which the investment is held. For investments in equity instruments, this will depend on whether the Company has made an irrevocable election at the time of initial recognition to account for the equity



investment at fair value through other comprehensive income.

#### **Debt instruments**

#### Initial recognition and measurement

Financial asset is recognised when the Company becomes a party to the contractual provisions of the instrument. Financial asset is recognised initially at fair value plus, in the case of financial asset is not recorded at fair value through profit or loss, transaction costs that are attributable to the acquisition of the financial asset. Transaction costs of financial asset carried at fair value through profit or loss are expensed in the Statement of Profit and Loss.

#### Subsequent measurement

After initial recognition, financial asset is measured at:

- i) Fair value (either through FVTOCI or through FVTPL) or,
- ii) Amortised cost

Subsequent measurement of debt instruments depends on the business model of the Company for managing the asset and the cash flow characteristics of the asset. There are three measurement categories into which the Company classifies its debt instruments:

Measured at amortised cost.

Financial assets that are held within a business model whose objective is to hold financial assets in order to collect contractual cash flows that are solely payments of principal and interest, are subsequently measured at amortised cost using the EIR method less impairment, if any, the amortisation of EIR and loss arising from impairment, if any is recognised in the Statement of Profit and Loss.

Measured at fair value through other comprehensive income (FVTOCI):

Financial assets that are held within a business model whose objective is achieved by both, selling financial assets and collecting contractual cash flows that are solely payments of principal and interest, are subsequently measured at fair value through other comprehensive income. Fair value movements are recognised in the OCI. Interest income measured using the EIR method and impairment losses, if any are recognised in the Statement of Profit and Loss. On derecognition, cumulative gain | (loss) previously recognised in OCI is reclassified from the equity to other income in the Statement of Profit and Loss.

Measured at fair value through profit or loss (FVTPL):

A financial asset not classified as either amortised cost or FVTOCI, is classified as FVTPL. Such financial assets are measured at fair value with all changes in fair value, including interest income and dividend income if any, recognised as other income in the Statement of Profit and Loss.

#### Impairment of financial assets

The Company assesses on a forward looking basis the expected credit losses associated with its financial

assets carried at amortised cost and FVTOCI debt instruments. The impairment methodology applied depends on whether there has been a significant increase in credit risk.

For trade and lease receivables only, the Company applies the simplified approach permitted by Ind AS 109 Financial Instruments, which requires expected lifetime losses to be recognised from the initial recognition of such receivables. The Company computes expected lifetime losses based on a provision matrix, which takes into account historical credit loss experience and adjusted for forward-looking information.

#### Derecognition

A financial asset is derecognised only when the Company has transferred the rights to receive cash flows from the financial asset, the asset expires or the Company retains the contractual rights to receive the cash flows of the financial asset, but assumes a contractual obligation to pay the cash flows to one or more recipients.

Where the Company has transferred an asset, the Company evaluates whether it has transferred substantially all risks and rewards of ownership of the financial asset. In such cases, the financial asset is derecognised through the Statement of Profit and Loss or other comprehensive income as applicable. Where the Company has not transferred substantially all risks and rewards of ownership of the financial asset, the financial asset is not derecognised.

Where the Company has neither transferred a financial asset nor retained substantially all risks and rewards of ownership of the financial asset, the financial asset is derecognised if the Company has not retained control of the financial asset. Where the Company retains control of the financial asset, the asset is continued to be recognised to the extent of continuing involvement in the financial asset.

#### Financial liabilities

- i) Classification as debt or equity:
  - Financial liabilities and equity instruments issued by the Company are classified according to the substance of the contractual arrangements entered into and the definitions of a financial liability and an equity instrument.
- ii) Initial recognition and measurement:
  - Financial liabilities are recognised when the Company becomes a party to the contractual provisions of the instrument. Financial liabilities are initially measured at the fair value.
- iii) Subsequent measurement:
  - Financial liabilities are subsequently measured at amortised cost using the effective interest rate method. Financial liabilities carried at fair value through profit or loss are measured at fair value with all changes in fair value recognised in the Statement of Profit and Loss.
- iv) Derecognition:
  - A financial liability is derecognised when the obligation specified in the contract is discharged, cancelled or expired.

#### r) Offsetting financial instruments



Financial assets and liabilities are offset and the net amount is reported in the Balance Sheet where there is a legally enforceable right to offset the recognised amounts and there is an intention to settle on a net basis or realise the assets and settle the liabilities simultaneously.

#### s) Borrowings

Borrowings are initially recognised at fair value, net of transaction costs incurred. Borrowings are subsequently measured at amortised cost. Any difference between the proceeds (net of transaction costs) and the redemption amount is recognised in profit or loss over the period of the borrowings using the EIR method. Fees paid on the establishment of loan facilities are recognised as transaction costs of the loan to the extent that it is probable that some or all of the facility will be drawndown. If not, the fee is deferred until the drawdown occurs

Borrowings are removed from the Balance Sheet when the obligation specified in the contract is discharged, cancelled or expired. The difference between the carrying amount of a financial liability that has been extinguished or transferred to another party and the consideration paid, including any non-cash assets transferred or liabilities assumed, is recognised in profit or loss as other income | (expense).

Borrowings are classified as current liabilities unless the Company has an unconditional right to defer settlement of the liability for at least 12 months after the reporting period.

#### t) Borrowing costs

Borrowing costs that are directly attributable to the acquisition, construction or production of a qualifying asset are capitalised during the period of time that is required to complete and prepare the asset for its intended use or sale. Qualifying assets are assets that necessarily take a substantial period of time to get ready for their intended use or sale. Investment income earned on the temporary investment of specific borrowings pending their expenditure on qualifying assets is deducted from the borrowing costs eligible for capitalisation. Other borrowing costs are expensed in the period in which they are incurred.

#### u) Provisions and contingent liabilities

Provisions are recognised when the Company has a present legal or constructive obligation as a result of past events, it is probable that an outflow of resources will be required to settle the obligation and the amount can be reliably estimated. These are reviewed at each year end and reflect the best current estimate. Provisions are not recognised for future operating losses.

Where there are a number of similar obligations, the likelihood that an outflow will be required in settlement is determined by considering the class of obligations as a whole. A provision is recognised even if the likelihood of an outflow with respect to any one item included in the same class of obligations may be small.

Provisions are measured at the present value of the best estimate of the expenditure required to settle

the present obligation at the end of the reporting period. The discount rate used to determine the present value is a pre-tax rate that reflects current market assessments of the time value of money and the risks specific to the liability. The increase in the provision due to the passage of time is recognised as interest expense.

Contingent liabilities are disclosed when there is a possible obligation arising from past events, the existence of which will be confirmed only by the occurrence or non-occurrence of one or more uncertain future events not wholly within the control of the Company or a present obligation that arises from past events where it is either not probable that an outflow of resources will be required to settle the obligation or a reliable estimate of the amount cannot be made.

#### v) Employee benefits

#### Defined benefit plan

Gratuity:

Gratuity liability is a defined benefit obligation and is computed on the basis of an actuarial valuation by an actuary appointed for the purpose as per the projected unit credit method at the end of each financial year. The liability or asset recognised in the Balance Sheet in respect of the defined benefit gratuity plan is, is the present value of the defined benefit obligation at the end of the reporting period less the fair value of plan assets. The liability so provided is represented by the creation of separate fund and is used to meet the liability as and when it becomes due for payment in future. Any shortfall in the value of assets over the defined benefit obligation is recognised as a liability with a corresponding charge to the Statement of Profit and Loss.

The present value of the defined benefit obligation is determined by discounting the estimated future cash outflows with reference to market yields at the end of the reporting period on government bonds that have terms approximating the terms of the related obligation.

The net interest cost is calculated by applying the discount rate at the beginning of the period to the net balance of the defined benefit obligation and the fair value of plan assets. This cost is included in employee benefit expense in the Statement of Profit and Loss.

Remeasurement gains and losses arising from experience adjustments and changes in actuarial assumptions are recognised in the period in which they occur directly in other comprehensive income. They are included in retained earnings in the Statement of changes in equity and in the Balance Sheet.

Changes in the present value of the defined benefit obligation resulting from plan amendments or curtailments are recognised immediately in profit or loss as past service cost.

#### v) Employee benefits

#### Defined contribution plan

Contributions to the defined contribution schemes such as contribution to provident fund, superannuation fund, employees' state insurance corporation, national pension scheme and labour welfare fund are



charged as an expense to Statement of Profit and Loss based on the amount of contribution required to be made as and when services are rendered by the employees. The above benefits are classified as defined contribution schemes as the Company has no further defined obligations beyond the monthly contributions.

#### Short-term employee benefits

All employee benefits payable within 12 months of service such as salaries, wages, bonus, ex-gratia, medical benefits, etc, are recognised in the year in which the employees render the related service and are presented as current employee benefit obligations. Termination benefits are recognised as an expense as and when incurred.

Short-term employee benefits are provided at an undiscounted amount during the accounting period based on service rendered by employees.

#### Other long-term employee benefits

The liabilities for earned leave are not expected to be settled wholly within 12 months after the end of the period in which the employees render the related service. They are therefore measured as the present value of expected future payments to be made in respect of services provided by employees up to the end of the reporting period using the projected unit credit method. The benefits are discounted using the market yields at the end of the reporting period that have terms approximating to the terms of the related obligation. Remeasurements as a result of experience adjustments and changes in actuarial assumptions are recognised in profit or loss.

#### w) Earnings per share

Earnings per share (EPS) is calculated by dividing the net profit or loss for the period attributable to equity shareholders by the weighted average number of equity shares outstanding during the period. Earnings considered in ascertaining the EPS is the net profit for the period and any attributable tax thereto for the period.

For the purpose of calculating diluted EPS, the net profit for the period attributable to equity shareholders and the weighted average number of equity shares outstanding during the period are adjusted for the effects of all dilutive potential equity shares.

#### Critical estimates and judgements

Preparation of the Financial Statements require the use of accounting estimates, judgements and assumptions, which by definition, will seldom equal the actual results. Appropriate changes in estimates are made as the Management becomes aware of changes in circumstances surrounding the estimates. Changes in estimates are reflected in the Financial Statements in the period in which changes are made and, if material, their effects are disclosed in the notes to the Financial Statements. This Note provides an overview of the areas that involve a higher degree of judgements or complexity and of items that are more likely to be materially adjusted due to estimates and assumptions turning out to be different than

those originally assessed. Detailed information about each of these estimates and judgements is included in relevant notes together with information about the basis of calculation for each affected line item in the Financial Statements.

The areas involving critical estimates or judgements are:

i) Fair value measurements: Note 28.5

ii) Lease: Note 28.9

iii) Estimation of income tax: Note 28.3

iv) Impairment: Note 1 (k)



## Note 2 Property, plant and equipment and capital work-in-progress

(₹ lakhs)

Particulars	Right-of-use leasehold land <sup>1</sup>	Buildings	Plant and equipment	Office equipment	Furniture and fixtures	Total	Capital work-in- progress <sup>2</sup>
Gross carrying amount							
As at March 31, 2022	344.59	-	-	-	-	344.59	6,778.51
Additions	-	53.51	8,372.70	5.89	1.37	8,433.47	1,738.66
Disposals and transfers	-	-	-	-	-	-	(8,433.47)
As at March 31, 2023	344.59	53.51	8,372.70	5.89	1.37	8,778.06	83.70
Additions	-	9.07	286.93	3.43	-	299.43	278.19
Disposals and transfers	-	-	-	-	-	-	(299.43)
As at March 31, 2024	344.59	62.58	8,659.63	9.32	1.37	9,077.49	62.46
Depreciation   Amortisation							
Up to March 31, 2022	6.13	-	-	-	-	6.13	-
For the year	6.13	1.27	521.47	0.79	0.13	529.78	-
Disposals and transfers	-	-	-	-	-	-	-
Up to March 31, 2023	12.26	1.27	521.47	0.79	0.13	535.92	-
For the year	6.13	1.99	749.54	1.36	0.27	759.29	-
Disposals and transfers	-	-	-	-	-	-	-
Up to March 31, 2024	18.39	3.26	1,271.01	2.15	0.40	1,295.21	-
Net carrying amount							
As at March 31, 2023	332.33	52.24	7,851.23	5.10	1.24	8,242.14	83.70
As at March 31, 2024	326.20	59.32	7,388.62	7.17	0.97	7,782.28	62.46

#### Notes:

Refer Note 28.1 for disclosure of contractual commitment for acquisition of property, plant and equipment.

Refer Note 11 (i) for information on property, plant and equipment hypothecated | mortgaged as security by the Company.

#### Capital-work-in progress ageing

(₹ lakhs)

Particulars	As at March 31, 2024				As at March 31, 2023					
	Less than 1 year	1-2 years	2-3 years	More than 3 years	Total	Less than 1 year	1-2 years	2-3 years	More than 3 years	Total
Projects in progress	62.46	-	-	-	62.46	83.70	-	-	-	83.70
Projects temporarily suspended	-	-	-	-	-	-	-	-	-	-

There are no projects over run during the year 2023-24

 $<sup>^{1}</sup>$ Refer Note 28.9 for disclosures of leases, where the Company is a lessee under a finance lease.

 $<sup>^2</sup>$ Capital work-in-progress mainly comprises addition | expansion projects in progress.

Note 3 Intangible assets	Computer software
Gross carrying amount	
As at March 31, 2023	-
Addition	15.87
As at March 31, 2024	15.87
Amortisation	
As at March 31, 2023	-
Amortisation charged for the year	4.41
As at March 31, 2024	4.41
Net carrying amount	
As at March 31, 2023	-
As at March 31, 2024	11.46

(₹ lakhs)

Note 4 Other assets		As at Marc	h 31, 2024	As at March 31, 2023		
		Current	Non-current	Current	Non-current	
a)	Other receivables (including discount receivable and prepaid expenses)	62.79	30.91	36.65	46.59	
b)	Balances with government authorities (GST receivable)	585.62	-	830.06	401.64	
c)	Advances other than capital advance					
	i) Advances for goods and services	18.00	-	4.00	-	
d)	Other receivables (including electricity duty exemption and discount receivable)	-	-	41.75	-	
e)	Capital advances	-	-	3.06	-	
		666.41	30.91	915.52	448.23	

(₹ lakhs)

No	te 5 Inventories	As at March 31, 2024	As at March 31, 2023
a)	Raw materials	69.67	102.13
	Add: Goods-in-transit	22.87	11.52
		92.54	113.65
b)	Finished goods	7.35	32.87
c)	Stores, spares and fuel	67.22	34.99
		167.11	181.51

#### Notes:

Valued at cost or net realisable value, whichever is lower.

Refer Note 11 (i) for information on inventories have been offered as security against the working capital facilities provided by the bank.



Note 6 Trade receivables		As at March 31, 2024	As at March 31, 2023
Cor	nsidered good - unsecured		
i)	Related parties (refer Note 28.2)	115.14	73.28
ii)	Others	117.44	147.29
		232.58	

#### Notes:

Refer Note 11 (i) for information on trade receivables have been offered as security against the working capital facilities provided by the bank. Trade receivables consists of few customers, for which ongoing credit evaluation is performed on the financial condition of the account receivables, subsequent realisations and orders in hand. Based on evaluation, allowance for doubtful debts recognised in the Statement of Profit and Loss is Nil (March 31, 2023 Nil).

## Trade receivable ageing

(₹ lakhs)

No.	Particulars	As at March 31, 2024						
		Not due	Less than 6 months	6 months- 1 year				
1.	Undisputed trade receivables: considered good	215.89	16.35	0.34	-	-	-	232.58

(₹ lakhs)

No.	Particulars	As at March 31, 2023						
		Not due	Less than 6 months	6 months- 1 year				
	Undisputed trade receivables: considered good	220.57	-	-	-	-	-	220.57

Not	te 7 Cash and cash equivalents	As at March 31, 2024	As at March 31, 2023
a)	Balances with banks		
	In current accounts	10.06	25.71
	In fixed deposit with original maturity less than three months	35.87	-
b)	Cash on hand	0.26	0.16
		46.19	25.87

Note 8 Other financial assets	As at Marc	h 31, 2024	As at Marc	h 31, 2023
	Current	Non-current	Current	Non-current
Security deposit	-	-	-	-
Related party (refer Note 28.2)	70.80	-	-	-
	70.80	-	-	-

Note 9 Equity share capital		As at March	31, 2024	As at March 31, 2023		
		No of shares	₹ lakhs	No of shares	₹ lakhs	
a)	Authorised					
	Equity shares of ₹ 10 each	1,00,00,000	1,000.00	1,00,00,000	1,000.00	
			1,000.00		1,000.00	
b)	Issued and subscribed					
	Equity shares of ₹ 10 each, fully paid	77,19,000	771.90	77,19,000	771.90	
			771.90		771.90	

#### a) Rights, preferences and restrictions:

The Company has one class of shares referred to as equity shares having a par value of ₹ 10 each.

#### i) Equity shares:

In the event of liquidation of the Company, the holders of equity shares will be entitled to receive any of the remaining assets of the Company, after distribution of all preferential amounts and preference shares. The distribution will be in proportion to the number of equity shares held by the shareholders. Each holder of equity shares is entitled to one vote per share.

#### ii) Dividend:

The dividend proposed by the Board, if any, is subject to the approval of shareholders in the ensuing Annual General Meeting, except in case of interim dividend.

#### b) Details of shareholders holding more than 5% of equity shares:

No.	Name of the shareholder	As at March 31, 2024		As at March 31, 2024		As at Marc	h 31, 2023
		Holding %	Number of shares	Holding %	Number of shares		
1.	Amal Ltd (holding company)	100.00%	7,718,994	100.00%	7,718,994		

#### c) Reconciliation of the number of shares outstanding and the amount of equity share capital:

Particulars	As at March	31, 2024	As at March 31, 2023		
	Number of shares	Amount (₹ lakhs)	Number of shares	Amount (₹ lakhs)	
Balance as at the beginning of the year	77,19,000	771.90	5,000,000	500.00	
Issued during the year	-	-	27,19,000	271.90	
Balance as at the end of the year	77,19,000	771.90	77,19,000	771.90	



#### d) Shareholding of promoters

No.	Name of the promoter	As at March 31, 2024			As at March 31, 2023			
		Number ofshares	% of total shares	, ,	Number ofshares	% of total shares	% Change during the year	
1.	Amal Ltd (holding company)	77,18,994	100.00%	0.00%	77,18,994	100.00%	54.53%	
2.	Atul Ayurveda Ltd	1	0.00%	0.00%	1	0.00%	0.00%	
3.	Atul Crop Care Ltd	1	0.00%	0.00%	1	0.00%	0.00%	
4.	Atul Clean Energy Ltd	1	0.00%	0.00%	1	0.00%	0.00%	
5.	Atul Entertainment Ltd	1	0.00%	0.00%	1	0.00%	0.00%	
6.	Lapox Polymers Ltd	1	0.00%	0.00%	1	0.00%	0.00%	
7.	Osia Infrastructure Ltd	1	0.00%	0.00%	1	0.00%	0.00%	

#### e) Details of shares held by holding company

No. Name of the shareholder		As at March	า 31, 2024	As at March 31, 2023		
		Holding % Number o share		9	Number of shares	
1.	Amal Ltd	100.00%	77,18,994	100.00%	77,18,994	

(₹ lakhs)

Not	te 10 Other equity	As at March 31, 2024	As at March 31, 2023
a)	Securities premium	2,683.29	2,701.99
b)	Retained earnings	(1,914.17)	(1,719.14)
c)	Other reserves		
	Equity component of non-cumulative redeemable preference shares	2,602.57	1,221.89
		3,371.70	2,204.74

Refer Statement of changes in equity for detailed movement in other equity balance.

#### Nature and purpose of reserves

#### a) Securities premium

Securities premium is used to record the premium on the issue of shares. The reserve is utilised in accordance with the provisions of the Companies Act, 2013.

#### b) Retained earnings

Retained earnings are the profits that the Company has earned to date, any transfers from or to other comprehensive income, dividends or other distributions paid to shareholders.

#### c) Other reserve

The Company has issued two classess of 10% non-cumulative redeemable preference shares of  $\ref{2,000}$  lakhs and 10.5% non-cumulative redeemable preference shares of  $\ref{2,199}$  lakhs to Amal Ltd (Holding company). These financial liabilities are measured at amortised cost and the initial fair value difference is recognised as equity component of non-cumulative redeemable preference shares.

Not	e 11 Borrowings	Maturity	Terms of repayment	Interest rate p.a.	,	at 1, 2024	,	at 31, 2023
					Current	Non- current	Current	Non- current
a)	Rupee term loan from Axis Bank (Secured)	September 2027	20 equal quarterly instalments	9.45%	-	1,500.00	-	2,129.99
b)	Working capital loan from Axis Bank (Secured)	On demand	On demand	8.30%	421.41	-	848.01	-
c)	2,00,00,000 (March 31, 2023: 2,00,00,000) 10% non-cumulative redeemable preference shares of ₹ 10 each {refer Note (ii), (iii) and (iv) below and also refer Note 28.2}	March 2035	Five equal instalments from end of seven years	10.00%	-	855.92	-	778.11
d)	2,19,90,000 (March 31, 2023: Nil) 10.5% non-cumulative redeemable preference shares of ₹ 10 each {refer Note (ii), (iii) and (iv) below and also refer Note 28.2}	March 2035	Five equal instalments from end of seven years	10.50%	834.19			
e)	Unsecured loan from related party (refer note 28.2)	₹5 cr - March 2028	₹ 4.5 cr- four annual instalments	9.40%	-	450.00	-	2,199.00
	Amount of current maturities of long-term debt disclosed under the head 'short-term borrowing'			losed	100.00	(100.00)	473.17	(473.17)
			•		521.41	3,540.11	1,321.18	4,633.93

#### Notes:

#### i) Security:

- a) The secured loan is secured by the whole immovable and movable properties including machinery, machinery spares, tools and accessories, inventory and other movable assets both present and future.
- b) Corporate guarantee given by Amal Ltd (holding company).
- c) Quarterly statements of current assets filed with banks during the year are in agreement with the books of accounts.

#### ii) Terms | rights attached to preference shares

The Company has two class of preference shares 10% non-cumulative redeemable preference shares and 10.5% non-cumulative redeemable preference shares having a par value of ₹ 10 per share. These shares are redeemable at par over a period of 12 years, starting ₹ 840 lakhs every year from financial year 2030-31 to 2034-35.



#### iii) Preference share capital

(a)	Details of preference share capital:	As at March	31, 2024	As at March 31, 2023		
		No. of shares	₹ lakhs	No. of shares	₹ lakhs	
a)	Authorised					
	10% non-cumulative redeemable preference shares of ₹ 10 each	2,00,00,000	2,000	2,00,00,000	2,000	
	10.5% non-cumulative redeemable preference shares of ₹ 10 each	2,19,90,000	2,199	-	-	
			4,199		2,000	
b)	Issued, subscribed and fully paid-up					
	10% non-cumulative redeemable preference shares of ₹ 10 each	2,00,00,000	2,000	2,00,00,000	2,000	
	10.5% non-cumulative redeemable preference shares of ₹ 10 each	2,19,90,000	2,199	-	-	
			4,199		2,000	

#### iv) Details of the shareholders holding more than 5% shares of the preference shares

	Nature of holding	As at Marc	h 31, 2024	As at March 31, 2023	
shareholder		Holding %	No. of shares	Holding %	No. of shares
Amal Ltd	Holding company	100.00	4,19,90,000	100.00	2,00,00,000

#### (₹ lakhs)

Note 12 Lease liabilities	As at Marc	h 31, 2024	As at Marc	:h 31, 2023
	Current	Non-current	Current	Non-current
Lease liabilities <sup>1</sup>	27.78	341.75	-	361.06
	27.78	341.75	-	361.06

<sup>1</sup>Refer Note 28.9 for disclosures of lease liabilities.

#### (₹ lakhs)

Note 13 Provisions	As at Marc	ch 31, 2024	As at March 31, 2023		
	Current	Non-current	Current	Non-current	
a) Provision for compensated absences	0.97	5.64	0.46	2.76	
	0.97	5.64	0.46	2.76	

The compensated absences cover the liability for earned leave. Out of the total amount disclosed above, the amount of  $\ref{0.97}$  lakhs (March 31, 2023:  $\ref{0.46}$  lakhs) is presented as current since the Company does not have an unconditional right to defer settlement for any of these obligations. However, based on past experience, the Company does not expect all employees to take the full amount of accrued leave or require payment within the next 12 months.

Not	te 14 Trade payables	As at March 31, 2024	As at March 31, 2023
a)	Total outstanding dues of micro-enterprises and small enterprises (refer Note 28.10)	73.42	9.05
b)	Total outstanding dues of creditors other than micro-enterprises and small enterprises		
i)	Related parties (refer Note 28.2)	25.31	83.03
ii)	Others	189.93	156.54
		288.66	248.62

## Trade payable ageing

(₹ lakhs)

No.	Particulars		As at March 31, 2024							
		Unbilled	Not due	Less than 1 year	-	2-3 years	More than 3 years			
i)	MSME	-	73.42	-	-	-	-	73.42		
ii)	Others	116.22	40.87	58.07	0.08	-	-	215.24		

(₹ lakhs)

No.	Particulars		As at March 31, 2023						
		Unbilled	Not due	Less than 1 vear	1-2 years	2-3 years	More than 3 vears		
i)	MSME	-	9.05	,	-	-		9.05	
ii)	Others	84.30	68.67	86.60	-	-	-	239.57	

(₹ lakhs)

Not	te 15 Other financial liabilities	As at Marc	h 31, 2024	As at March 31, 2023	
		Current	Non-current	Current	Non-current
a)	Employee benefits payable	44.28	-	20.01	-
b)	Security deposits	42.07	-	46.35	-
c)	Creditors for capital goods	103.80	-	475.35	-
		190.15	-	541.71	-

Note 16 Contract liabilities	As at March 31, 2024	As at March 31, 2023
a) Contract liabilities	5.17	28.59
	5.17	28.59



Note 17 Other current liabilities	As at March 31, 2024	As at March 31, 2023
a) Statutory dues	12.51	9.46
	12.51	9.46

#### (₹ lakhs)

		(
Note 18 Revenue from operations <sup>1</sup>	2023-24	2022-23
Sale of products		
Sale of chemicals	4,133.49	1,906.20
Sale of steam	1,630.01	375.95
Revenue from contracts with customers	5,763.50	2,282.15
Other operating revenue:		
Scrap sales   Other revenue	2.93	9.83
Sale of services	19.42	13.88
	5,785.85	2,305.86

<sup>1</sup>Contracts with customers are for short-term, at an agreed price basis having a contracted credit period ranging up to 90 days. These contracts are mainly for the sale of chemical products and steam besides the sale of scrap and other goods. The contracts do not grant any rights to return to the customers. Return of goods are accepted by the Company only on an exceptional basis.

## (₹ lakhs)

Particulars	2023-24	2022-23
Contract price	5,801.06	2,334.67
Adjustments for:		
Consideration payable to customers - discounts <sup>1</sup>	(37.56)	(52.52)
Revenue from contract with customers	5,763.50	2,282.15

<sup>1</sup>Consideration payable to customers like discounts and price reductions offered to customers are estimated on specific identified basis and reduced from the contract price when the Company recognises revenue from the transfer of the related goods or services to the customer and the entity pays or promises to pay the consideration.

Note 19 Other income	2023-24	2022-23
Interest on fixed deposit	0.22	-
Interest on income tax refund	0.33	0.05
Miscellaneous income	0.01	0.02
	0.56	0.07

	,	(₹ lakhs
Note 20 Cost of materials consumed	2023-24	2022-23
Raw materials consumed		
Stocks at commencement	102.13	-
Add: Purchase	3,107.21	2,160.76
	3,209.34	2,160.76
Less: Stocks at close	69.67	102.13
	3,139.67	2,058.63
		(₹ lakhs)
Note 21 Changes in inventories of finished goods	2023-24	2022-23
Stocks at close		
Finished goods	7.35	32.87
Less: Stocks at commencement		
Finished goods	32.87	_
(Increase)   Decrease in stocks	25.52	(32.87)
		(₹ lakhs
Note 22 Power, fuel and water	2023-24	2022-23
Power, fuel and water	493.25	410.74
	493.25	410.74
		(₹ lakhs)
Note 23 Repairs and maintenance	2023-24	2022-23
Consumption of stores and spares	165.76	10.52
Plant and equipment repairs	152.21	39.00
	317.97	49.52
		(₹ lakhs
Note 24 Employee benefit expenses	2023-24	2022-23
Salaries, wages and bonus (refer Note 28.4)	249.15	99.59
Contribution to provident and other funds (refer Note 28.4)	12.43	6.48
Staff welfare	4.80	3.62
	266.38	109.69



Note 25 Finance costs	2023-24	2022-23
Interest on borrowings - secured loan	210.95	305.49
Interest on borrowings - unsecured loan	293.51	221.10
Interest other	6.23	5.42
Interest on borrowings - working capital	57.81	19.54
Interest on lease liability	35.57	34.75
	604.07	586.30

## (₹ lakhs)

Note 26 Depreciation and amortisation expenses	2023-24	2022-23
Depreciation on propery, plant and equipment (refer Note 2)	759.29	529.78
Amortisation of intangible assets (refer Note 3)	4.41	-
	763.70	529.78

Note 27 Other expenses	2023-24	2022-23
Plant operation charges	26.09	23.36
Freight charges	102.19	44.71
Effluent treatment expenses	29.16	15.92
Security services	24.11	14.34
Business auxiliary services	107.10	86.08
Legal and professional expenses	11.64	5.87
Rent	0.97	0.01
Rates and taxes	4.51	9.36
Remuneration to the Statutory Auditors		
a) Audit fees	2.88	2.75
b) Tax matters	1.04	-
Directors' fees	0.60	-
Miscellaneous expenses	59.93	46.55
	370.22	248.95

#### **Note 28.1 Commitments**

#### **Capital commitments**

Capital expenditure contracted for at the end of the reporting period, but not recognised as liabilities, is as follows:

(₹ lakhs)

Particulars	As at March 31, 2024	As at March 31, 2023
Estimated amount of contracts remaining to be executed and not provided for (net of advances):		
Property, plant and equipment	105.34	65.26

#### Note 28.2 Related party disclosures

## Note 28.2 (A) Related party information

Name of the related party and nature of relationship

	. ,	•
No.	Name of the related party	Description of relationship
1.	Atul Ltd	Ultimate holding company
2.	Amal Ltd	Holding company
3.	Rudolf Atul Chemicals Ltd	Joint venture company of ultimate holding company
4.	Atul Infotech	Subsidiary of ultimate holding company
5.	Key Management Personnel	
	Mahalakshmi Subramanian	Independent Director
	Rajeev Kumar	Director
	Yogesh Vyas	Director
	Ankit Mankodi	Director
	Syamal De	Director

ote 28	8.2 (B) Transactions with related parties	2023-24	2022-23
) Sa	lles and income		
1.		2,205.84	402.99
	Atul Ltd	1,947.91	402.99
	Amal Ltd	235.96	_
	Atul products Ltd	21.97	-
2.	Service charges received	19.42	13.88
	Amal Ltd	19.42	13.88
3.	Sale of raw material	15.55	-
	Amal Ltd	15.55	-
4.	Reimbursement received	459.84	211.93
	Amal Ltd	459.84	211.93



Note 28.2 (B) Transactions with related parties			2023-24	2022-23			
၁)	Pui	rchases and expenses					
	1.	Purchase of goods	20.42	46.98			
		Atul Ltd	17.80	29.28			
		Amal Ltd	2.62	17.70			
	2.	Interest on unsecured loan	206.06	302.68			
		Amal Ltd	159.83	293.38			
		Rudolf Atul Chemicals Ltd	46.23	9.30			
	3.	Service charges	110.29	117.47			
		Atul Ltd	58.38	41.03			
		Amal Ltd	51.91	76.44			
	4.	Reimbursement of expenses	118.15	89.36			
		Atul Ltd	-	1.27			
		Amal Ltd	118.15	88.09			
	5.	EDP software expense	19.62	-			
		Atul Infotech Pvt Ltd	19.62	-			
	6.	Lease rent expenses	27.12	26.46			
		Atul Ltd	0.01	0.01			
		Amal Ltd	27.11	26.45			
c)	Other transactions						
	1.	Equity contribution	-	3,000.14			
		Amal Ltd <sup>1</sup>	-	3,000.14			
	2.	10.5% non cumulative redeemable preference shares	2,199.00	2,000.00			
		Amal Ltd <sup>1</sup>	2,199.00	2,000.00			
	3.	Unsecured loan disbursement   (repayments)   (conversion)	(1,749.00)	(3.00)			
		Amal Ltd¹	(1,699.00)	(503.00			
		Rudolf Atul Chemicals Ltd	(50.00)	500.00			

<sup>1</sup>During 2023-24, the borrowings aggregating ₹ 1,699 are converted into 1,69,90,000, 10.5% non-cumulative redeemable preference shares at ₹ 10 per share, amounting to ₹ 1,699 lakhs.

During 2022-23, the borrowings aggregating  $\ref{thmspace}$  5,000.14 are converted into 27,19,000 equity shares at  $\ref{thmspace}$  110.34 per share amounting to  $\ref{thmspace}$  3,000.14 lakhs and 2,00,00,000, 10% non-cumulative redeemable preference shares at  $\ref{thmspace}$  10 per share, amounting to  $\ref{thmspace}$  2,000 lakhs.

Note 28.2 (C) Key Management Personnel compensation	2023-24	2022-23	
Remuneration			
Sitting fees to Independent Directors	0.60	-	

(₹ lakhs)

No	te 28.2 (D) Outstanding balances	As at March 31, 2024	As at March 31, 2023
1.	Unsecured loan	450.00	2,199.00
	Amal Ltd	-	1,699.00
	Rudolf Atul Chemicals Ltd	450.00	500.00
2.	Receivables	185.83	73.28
	Atul Ltd	99.14	33.23
	Amal Ltd	77.67	40.05
	Atul Products Ltd	9.02	-
3.	Payables	35.68	83.03
	Atul Ltd	16.59	36.11
	Amal Ltd	18.37	46.92
	Atul infotech	0.72	-

#### Note 28.2 (E) Terms and conditions

- 1. Sales to and purchases from related parties were made on normal commercial terms and conditions and at prevailing market prices or where the market price is not available, at cost plus margin.
- 2. Transactions relating to dividends were on the same terms and conditions that applied to other shareholders.
- 3. All outstanding balances are unsecured and are repayable in cash and cash equivalent.

#### Note 28.3 Current and deferred tax

The major components of income tax expense for the years ended March 31, 2024 and March 31, 2023, are:

#### a) Income tax expense recognised in the Statement of Profit and Loss

Par	ticulars	2023-24	2022-23
i)	Current tax		
	Current tax on profit for the year	-	-
ii)	Deferred tax		
	Decrease   (Increase) in deferred tax assets	-	-
	Income tax expense	-	-



# b) The reconciliation between the statutory income tax rate applicable to the Company and the effective income tax rate of the Company is as follows:

Par	ticulars	2023-24	2022-23
a)	Statutory income tax rate	17.16%	17.16%
b)	Differences due to:		
	Others	(17.16%)	(17.16%)
	Effective income tax rate	0.00%	0.00%

#### c) Income tax assets (net)

(₹ lakhs)

Particulars	As at March 31, 2024	As at March 31, 2023
Opening balance	5.60	1.03
Add: Taxes paid in advance, net of provision during the year	0.67	4.57
Closing balance	6.27	5.60

#### d) Deferred tax liabilities (net)

The balance comprises temporary differences attributable to the below items and corresponding movement in deferred tax liabilities | (assets):

(₹ lakhs)

Deferred tax liabilities   (assets)	As at March 31, 2024	(Charged)   Credited to profit or loss	As at March 31, 2023	(Charged)   Credited to profit or loss	As at March 31, 2022
Property, plant and equipment	378.95	(117.32)	261.63	(261.63)	-
Total deferred tax liabilities	378.95	(117.32)	261.63	(261.63)	-
Tax loss	(378.95)	117.32	(261.63)	-	-
Deferred tax: share-issue expenses	(1.27)	-	(1.27)	-	(1.27)
Total deferred tax assets	(380.22)	117.32	(262.90)	-	
Net deferred tax liabilities   (assets)	(1.27)	-	(1.27)	-	(1.27)

Recognition of deferred tax asset on carried forward losses is restricted to the extent of deferred tax liabilities, considering that there is no virtual uncertainty of their realisability.

#### Note 28.4 Employee benefit obligations

#### **Funded schemes**

## a) Defined contribution plans:

#### Gratuity

The gratuity fund is maintained with the Life Insurance Corporation of India under the Group Gratuity scheme. Every employee is entitled to a benefit equivalent to the last drawn salary of 15 days for each completed year of service in line with either the Payment of Gratuity Act, 1972 or the Company scheme, whichever is more beneficial. Gratuity is payable at the time of separation or retirement from the Company, whichever is earlier. The benefit vests after five years of continuous service.

Particulars	Present value of obligation	Fair value of plan assets	Net amount
As at March 31, 2022 liability   (asset)	_	- [	-
Current service cost	1.57	-	1.57
Interest expense   (income)	-	-	-
Total amount recognised in profit and loss	1.57	-	1.57
Remeasurement			
Loss from change in financial assumptions	-	-	-
Return on plan assets, excluding amount included in interest expense	-	-	-
Experience (gain)	-	-	-
Total (income)   expense recognised in other comprehensive income	-	-	-
Employer contributions	(1.20)	-	(1.20)
Liability for employee transferred	-	-	-
Benefit payments	-	-	-
As at March 31, 2023 liability   (asset)	0.37	-	0.37
Current service cost	1.94	-	1.94
Interest expense   (income)	0.12	-	0.12
Total (income)   expense recognised in profit and loss	2.06	-	2.06
Remeasurement			
(Gain) from change in financial assumptions	0.29	-	0.29
Return on plan assets, excluding amount included in interest expense	(0.23)	(0.08)	(0.31)
Experience (gain)	0.67	-	0.67
Total (income)   expense recognised in other comprehensive income	0.73	(0.08)	0.65
Tranfer in   out	0.51	(0.51)	-
Employer contributions	-	-	-
As at March 31, 2024 liability   (asset)	3.67	(0.59)	3.08



The net liability disclosed above relates to following funded and unfunded plans:

(₹ lakhs)

Particulars	As at March 31, 2024	As at March 31, 2023
Present value of funded obligations	3.67	0.37
Fair value of plan assets	(0.59)	-
Deficit   (Surplus) of gratuity plan	3.08	0.37

#### Significant estimates: Actuarial assumptions and sensitivity

The significant actuarial assumptions were as follows:

Particulars	As at March 31, 2024	As at March 31, 2023
Discount rate	7.19%	7.35%
Attrition rate	14.00%	13.00%
Rate of return on plan assets	7.19%	7.35%
Salary escalation rate	10.36%	9.84%
Mortality rate	Indian assured lives mortality	Indian assured

### Sensitivity analysis

The sensitivity of the defined benefit obligation to changes in the weighted principal assumptions is:

Particulars	Change in assumptions		Impa	ct on defined	benefit oblige	ation
		Increase in a		ssumptions	Decrease in a	assumptions
	As at March 31, 2024	As at March 31, 2023	As at March 31, 2024	As at March 31, 2023	As at March 31, 2024	As at March 31, 2023
Discount rate	1.00%	1.00%	(8.77%)	(9.64%)	10.12%	11.21%
Attrition rate	1.00%	1.00%	(4.93%)	(5.58%)	5.31%	6.00%
Salary escalation rate	1.00%	1.00%	9.71%	10.83%	(8.61%)	(9.52%)

The above sensitivity analyses are based on a change in an assumption while holding all other assumptions constant. In practice, this is unlikely to occur and changes in some of the assumptions may be correlated. When calculating the sensitivity of the defined benefit obligation to significant actuarial assumptions, the same method (present value of the defined benefit obligation calculated with the projected unit credit method at the end of the reporting period) has been applied while calculating the defined benefit liability recognised in the Balance Sheet.

The methods and types of assumptions used in preparing the sensitivity analysis did not change as compared to the previous year.

#### Risk exposure

Through its defined contribution plans, the Company is exposed to a number of risks, the most significant of which are detailed below:

#### i) Interest rate risk

A fall in the discount rate that is linked to the government securities rate will increase the present value of the liability requiring higher provision. A fall in the discount rate generally increases the take to next line 'mark-to-market' value of the assets depending on the duration of the asset.

#### ii) Salary risk

The present value of the defined benefit plan liability is calculated by reference to the future salaries of members. As such, an increase in the salary of the members more than the assumed level will increase the plan liability.

#### iii) Investment risk

The present value of the defined benefit plan liability is calculated using a discount rate, which is determined with reference to market yields at the end of the reporting period on government bonds. If the return on plan asset is below this rate, it will create a plan deficit. Currently, for the plan in India, it has a relatively balanced mix of investments in government securities and other debt instruments.

#### iv) Concentration risk

The plan is to have a concentration risk as all the assets are invested with the insurance company and a default will wipe out all the assets. Although probability of this is very less as insurance companies have to follow regulatory guidelines.

The weighted average duration of the defined benefit obligation is 11 years (March 31, 2023 9 years). The expected maturity analysis of gratuity is as follows:

(₹ lakhs)

Particulars	Less than a year	Between 1 - 2 years	Between 2 - 5 years	Over 5 years	Total
Defined benefit obligation (gratuity)					
As at March 31, 2024	0.01	0.01	1.25	9.80	11.06
As at March 31, 2023	-	-	0.24	3.69	3.93

#### b) Other long-term benefits

Leave encashment is payable to eligible employees who have earned leaves, during the employment and | or on separation as per the policy of the Company. Valuation in respect of leave encashment has been carried out by an independent actuary, as at the Balance Sheet date, based on the following assumptions:



(₹ lakhs)

Expenses recognised for the year (included in Note 24)	2023-24	2022-23
Present value of unfunded obligations	6.61	3.22
- Current	0.97	0.46
- Non-current	5.64	2.76
Expense recognised in the Statement of Profit and Loss	3.68	3.35
Discount rate	7.19%	7.35%
Salary escalation rate	10.36%	9.84%

#### c) Defined contribution plans:

#### Provident fund

#### State defined contribution plans

Employers' contribution to employees' state insurance

Employers' contribution to employees' pension scheme 1995

The provident fund and the state defined contribution plans are operated by the Regional Provident Fund Commissioner. Under the scheme, the Company is required to contribute a specified percentage of payroll cost to the retirement benefit scheme to fund the benefits. These funds are recognised by the income tax authorities. The contribution of the Company to the provident fund and other contribution plans for all employees is charged to the Statement of Profit and Loss.

The Company has recognised the following amounts in the Statement of Profit and Loss for the year (refer Note 24):

(₹ lakhs)

Particulars	2023-24	2022-23
Contribution to provident fund	3.68	1.92
Contribution to employees pension scheme 1995	6.30	3.32
Contribution to employees' state insurance	2.06	1.04
Contribution to employee depository linked insurance	0.38	0.20
	12.42	0.40

# Note 28.5 Fair value measurements Financial instruments by category

(₹ lakhs)

Particulars	As at March 31, 2024		A:	at March 3	31, 2023	
	FVTPL	FVTOCI	Amortised cost	FVTPL	FVTOCI	Amortised cost
Financial assets						
Trade receivables	-	-	232.58	-	-	220.57
Other receivables	-	-	70.80	-	-	-
Cash and bank balances	-	-	46.19	-	-	25.87
Total financial assets	-	-	349.57	-	-	246.44



Particulars	As	As at March 31, 2024		As at March 31, 2023		31, 2023
	FVTPL	FVTOCI	Amortised cost	FVTPL	FVTOCI	Amortised cost
Financial liabilities						
Trade payables	-	-	288.66	-	-	248.62
Borrowings	-	-	4,061.52	-	-	5,955.11
Lease liability	-	-	369.53	-	-	361.06
Employee benefits payable	-	-	44.28	-	-	20.01
Creditors for capital goods	-	-	103.80	-	-	475.35
Security deposits	-	-	42.07	-	-	46.35
Total financial liabilities	-	-	4,909.86	-	-	7,106.50

There were no transfers between any levels during the year.

**Level 1**: This hierarchy includes financial instruments measured using quoted prices. The fair value of all equity instruments, which are traded on the Stock Exchange is valued using the closing price as at the reporting period.

**Level 2:** The fair value of financial instruments that are not traded in an active market (for example over-the-counter derivatives) is determined using the valuation technique which maximises the use of observable market data and relies as little as possible on entity-specific estimates. The mutual fund units are valued using the closing net assets value. If all significant inputs required to fair value an instrument are observable, the instrument is included in level 2.

**Level 3**: If one or more of the significant inputs are not based on observable market data, the instrument is included in level 3.

#### b) Valuation techniques used to determine fair value

Specific valuation techniques used to value financial instruments, if any include:

- i) the use of quoted market prices or dealer quotes for similar instruments
- ii) the fair value of the remaining financial instruments is determined using discounted cash flow analysis

#### c) Valuation processes

The Finance department of the Company includes a team that performs the valuations of financial assets and liabilities with assistance from independent external experts when required, for financial reporting purposes, including level 3 fair values.



#### d) Fair value of financial assets and liabilities measured at amortised cost

(₹ lakhs)

Particulars	As at March 31, 2024 Carrying amount   Fair value	As at March 31, 2023 Carrying amount   Fair value
Financial liabilities		
Borrowings	4,061.52	5,955.11
Lease liabilities	369.53	361.06
Total financial liabilities	4,431.05	6,316.17

The carrying amounts of trade receivables, bank deposits with less than 12 months maturity, cash and cash equivalents, trade payables, employee benefits payable, payable towards expenses and retention payable are considered to be the same as their fair values due to the current and short-term nature of such balances.

The fair values of non-current borrowings are based on discounted cash flows using a current borrowing rate. They are classified as level 3 fair values in the fair value hierarchy due to the use of unobservable inputs, including own credit risk.

For financial assets and liabilities that are measured at fair value, the carrying amounts are equal to the fair values.

#### Note 28.6 Financial risk management

The business activities of the Company are exposed to a variety of financial risks, namely liquidity risk, market risk and credit risk. Responsibility for the establishment and oversight of the risk management framework lies with the Senior Management of the Company. The Company has constituted a Risk Management Committee, which is responsible for developing and monitoring the risk management policies of the Company. The key risks and mitigating actions are also placed before the Audit Committee of the Company. The risk management policies are established to identify and analyse the risks faced by the Company, to set appropriate risk limits and controls and to monitor risks and adherence to limits. Risk management policies and systems are reviewed regularly to reflect changes in market conditions and the activities of the Company.

This note explains the risks which the Company is exposed to and how the Company manages the risks in the Financial Statements.

Risk	Exposure arising from	Measurement	Management
Credit risk	Cash and cash equivalents, trade receivables, financial assets measured at amortised cost	Aging analysis and credit rating	Diversification of investments in mutual fund and credit limits
Liquidity risk	Borrowings and other liabilities	Rolling cash flow forecasts	Availability of committed credit lines and borrowing facilities

#### a) Credit risk

Credit risk is the risk of financial loss to the Company if a customer or counterparty fails to meet its contractual obligations. Credit risk arises from cash and cash equivalents, financial assets measured at amortised cost or fair value through profit and loss and deposits with banks and financial institutions, as well as credit exposures to trade | non-trade customers including outstanding receivables.

#### i) Credit risk management

Credit risk is managed through the policy surrounding Credit Risk Management.

#### b) Liquidity risk

Ultimate responsibility for liquidity risk management rests with the Board of Directors, who has approved an appropriate liquidity risk management framework for short, medium and long-term funding and liquidity management requirements of the Company. The Management monitors rolling forecasts of the liquidity position of the Company and cash and cash equivalents on the basis of expected cash flows and manages liquidity risk by continuously monitoring forecast and actual cash flows and by matching the maturity profiles of financial assets and liabilities.

The following table shows the maturity analysis of the financial liabilities of the Company based on contractually agreed undiscounted cash flows including contractual interest payment, as at the Balance Sheet date:

(₹ lakhs)

Contractual maturities of financial liabilities as at March 31, 2024	Less than 1 year	More than 1 year	Total
Borrowings	521.41	3,540.11	4061.52
Lease liabilities	27.78	341.75	369.53
Trade payables	288.66	-	288.66
Creditors for capital goods	103.80	-	103.80
Security deposits payable	42.07	-	42.07
Interest accrued but not due	-	-	-
Employee benefits payable	44.28	-	44.28

(₹ lakhs)

Contractual maturities of financial liabilities as at March 31, 2023	Less than 1 year	More than 1 year	Total
Borrowings	1,321.18	4633.93	5955.11
Lease liabilities	-	361.06	361.06
Trade payables	248.62	-	248.62
Creditors for capital goods	475.35	-	475.35
Security deposits payable	46.35	-	46.35
Employee benefits payable	20.01	-	20.01



#### c) Market risk

i) Cash flow and fair value interest rate risk

Maturity analysis of financial liabilities of the Company is based on contractually agreed undiscounted cash flows as at the Balance Sheet date:

Borrowings of the Company are from Amal Ltd (holding company), Rudolf Atul Chemicals Ltd (joint venture company of ultimate holding company) and Axis Bank Ltd and is mainly exposed to interest rate risk due to its variable interest rate borrowings. The interest rate risk arises due to uncertainties about the future market interest rate of these borrowings.

As an estimation of the approximate impact of the interest rate risk, with respect to financial instruments, the Group has calculated the impact of a 25 bps change in interest rates. A 25 bps increase in interest rates would have led to approximately an additional impact of ₹10.15 lakhs (2022-23: ₹14.89 lakhs). A 25 bps decrease in interest rates would have led to an equal but opposite effect.

#### Note 28.7 Segment information

The Company operates in a single business segment that is the manufacturing of bulk chemicals. The Board of Directors is the Chief Operating Decision Maker (the 'CODM') of the Company and makes operating decisions, assesses financial performance and allocates resources based upon discrete financial information. Since the Company operates in a single operating segment, separate segment reporting has not been made under Indian Accounting Standard ('Ind AS') 108 -'Operating Segment'. Further, its operations are confined only in one geographical segment i.e. within India.

#### Note 28.8 Earnings per share

Earnings per share (EPS) - The numerators and denominators used to calculate basic and diluted EPS:

Particulars		2023-24	2022-23
(Loss) for the year attributable to the equity shareholders	₹lakhs	(10)	(1,654.81)
Weighted average number of equity shares used in calculating basic and diluted EPS		77,19,000	, ,
Nominal value of equity share	₹	10	10
Basic EPS	₹	(2.52)	(33.00)
Diluted EPS	₹	(2.52)	(33.00)

#### Note 28.9 Leases As a lessee

The Company has taken land on cancellable lease at Ankleshwar from Amal Ltd for 57 years from April 01, 2021.

## Following are the changes in carrying value of right-of-use assets (land)

(₹ lakhs)

Particulars	2023-24	2022-23
Opening	332.33	338.46
Additions	-	-
Depreciation   Amortisation	6.13	6.13
Closing	326.20	332.33

## Following is the movements in lease liabilities

(₹ lakhs)

Particulars	2023-24	2022-23
Opening	361.06	352.74
Additions	-	-
Finance cost accrued	35.57	34.75
Payment of lease liability	(27.10)	(26.46)
Closing	369.53	361.06

The table below provides details regarding the contractual maturities of lease liabilities as at March 31, 2024 on an undiscounted basis:

(₹ lakhs)

Particulars	As at March 31, 2024	As at March 31, 2023
Not later than one year	27.78	27.11
Later than one year and not later than five years	118.26	115.37
Later than five years	2,881.86	2,912.53
Total minimum lease payments payable	3,027.90	3,055.01



#### Note 28.10 Disclosure requirement under MSMED Act, 2006

The Company has certain dues to suppliers (trade and capital) registered under Micro, Small and Medium Enterprises Development Act, 2006 (MSMED Act). The disclosures pursuant to the said MSMED Act are as follows:

(₹ lakhs)

Particulars	As at March 31, 2024	As at March 31, 2023
Principal amount due to suppliers registered under the MSMED Act and remaining unpaid as at year end	73.42	9.05
Interest due to suppliers registered under the MSMED Act and remaining unpaid as at year end	-	-
Principal amounts paid to suppliers registered under the MSMED Act, beyond the appointed day during the year	-	-
Interest paid, other than under Section 16 of MSMED Act, to suppliers registered under the MSMED Act, beyond the appointed day during the year	-	-
Interest paid, under Section 16 of MSMED Act, to suppliers registered under the MSMED Act, beyond the appointed day during the year	-	-
Interest due and payable towards suppliers registered under MSMED Act, for payments already made	-	-
Further interest remaining due and payable for earlier years	-	-

Above disclosures have been made based on information available with the Company, for suppliers who are registered as Micro, Small and Medium Enterprise under 'The Micro, Small and Medium Enterprise Development Act, 2006' as at March 31, 2024. The auditors have relied upon in respect of this matter.

#### Note 28.11 Capital management

The primary objective of capital management is to maximise shareholder value, safeguard business continuity and support the growth of the Company. It determines the capital requirement based on annual operating plans and long-term and other strategic investment plans. The funding requirements are met through equity and operating cash flows generated. The Company is not subject to any externally imposed capital requirements (refer Note 28.12 (b) for debt-equity ratio).

# Note 28.12 Ratios

No.	Ratio	UoM	Formula	As at March 31, 2024	As at March 31, 2023	% Variance	Reason for variance
a)	Current ratio	Times	Α÷Β	2.25	1.62	39%	
b)	Debt-equity ratio	Times	Ι÷Η	0.98	2.00	(51%)	
c)	Debt service coverage ratio	Times	Q ÷ (J + M)	0.91	(0.91)	(200%)	
d)	Return on equity ratio	%	P ÷ average of H	(0.05)	(0.97)	(94%)	
e)	Inventory turnover ratio	Times	L ÷ average of D	33.19	25.41	31%	The Company has
f)	Trade receivables turnover ratio	Times	L÷average of E	25.54	20.91	22%	commenced its business from July 2022. Thus the ratios do not give
g)	Trade payables turnover ratio	Times	R ÷ average of G	14.13	19.71	(28%)	appropriate information and are not comparable.
h)	Net capital turnover ratio	Times	L ÷ average of C	9.87	4.25	132%	
i)	Net profit ratio	%	O÷L	(0.03)	(0.72)	(95%)	
j)	Return on Capital Employed	%	(M + O) ÷ average of K	0.05	(0.22)	(122%)	
k)	Return on Investment	%	(M + O) ÷ average of F	0.04	(0.11)	(139%)	

No.	Base values	UoM	Reference	As at March 31, 2024	As at March 31, 2023
Α	Current assets	₹ lakhs	Balance Sheet (current assets)	1,183.09	1,343.47
В	Current liabilities	₹lakhs	Balance Sheet (current liabilities) - current borrowings and tax liabilities	525.24	828.84
С	Working capital	₹lakhs	A-B	657.85	514.63
D	Inventories	₹lakhs	Balance Sheet (Note 5)	167.11	181.51
Е	Trade receivables	₹lakhs	Balance Sheet (Note 6)	232.58	220.57
F	Total assets	₹lakhs	Balance Sheet (total assets)	9,077.74	10,124.41
G	Trade payables	₹lakhs	Balance Sheet (Note 14)	288.66	248.62
Н	Equity	₹ lakhs	Balance Sheet (Note 9+10)	4,143.59	2,976.74
1	Debt	₹lakhs	Balance Sheet (Note 11)	4,061.52	5,955.11
J	Principal repayments	₹lakhs	Balance Sheet	680.00	355.00



No.	Base values	UoM	Reference	As at March 31, 2024	As at March 31, 2023
Κ	Capital employed	₹lakhs	H + I - capital work-in-progress (Note 2)	8,142.65	8,848.05
L	Net sales	₹lakhs	Statement of Profit and Loss (Note 18)	5,785.85	2,305.86
М	Finance cost	₹lakhs	Statement of Profit and Loss (Note 25)	604.07	586.30
Ν	Depreciation	₹lakhs	Statement of Profit and Loss (Note26)	763.70	529.78
0	PBT	₹lakhs	Statement of Profit and Loss	(194.37)	(1,654.81)
Р	Total comprehensive income	₹lakhs	Statement of Profit and Loss	(195.03)	(1,654.81)
Q	Net operating income	₹ lakhs	M + N + P	1,172.74	(538.73)
R	Total operating purchase	₹lakhs	Other expenses (Note 20 + 23 + 27)	3,795.40	2,459.23

#### Note 28.13 Other statutory information (required by schedule III to the Companies Act, 2013)

- a) The Company has not entered into any such transaction which is not recorded in the books of accounts that has been surrendered or disclosed as income during the year in tax assessments under the Income Tax Act, 1961.
- b) The Company has complied with the number of layers prescribed under Clause (87) of Section 2 of the Act read with the Companies (Restriction on Number of Layers) Rules, 2017.
- c) The Company is not declared a wilful defaulter by any bank or financial institution or other lender.
- d) The Company has not traded or invested in cryptocurrency or virtual currency during the financial year.
- e) The Company has not revalued its property, plant and equipment (including right-of-use assets) or intangible assets or both during the year.
- f) No proceedings have been initiated or are pending against the Company for holding any benami property under the Benami Transactions (Prohibition) Act, 1988 (45 of 1988) and rules made there under.
- g) No loans or advances in the nature of loans are granted to Promoters, Directors, Key Managerial Personnel and the related parties (as defined under the Companies Act, 2013) either severally or jointly with any other person.
- h) The Company does not have any charges or satisfaction of charges which is yet to be registered with Registrar of Companies beyond the statutory period.
- i) There were no loans, advances and investments made in intermediary company.

#### Note 28.14 Relationship with struck off companies

There were no transactions with struck off companies.

#### Note 28.15 Audit trail

As per the requirements of Rule 3(1) of the Companies (Accounts) Rules 2014, the Company uses only such accounting software for maintaining its books of accounts that records audit trail of all transactions, creates an edit log of all changes made in the books of accounts along with when such changes were made and by

whom. This feature of recording audit trail has operated throughout the year and was not tampered with during the year. In respect of aforesaid accounting software, after thorough testing and validation, audit trail was not enabled for direct data changes at database level in view of the possible impact on the efficiency of the system.

In respect of audit trail at database level, the Company has established and maintained an adequate internal control framework over its financial reporting and based on its assessment, has concluded that the internal controls for the year ended March 31, 2024, were effective. The Company is in the process of system upgradation to meet the database level audit trail requirement.

#### Note 28.16 Rounding off

Figures less than ₹ 500 have been shown as '0.00' in the relevant notes in these Financial Statement.

#### Note 28.17 Foreign currency exposure

There was no foreign currency exposure as on March 31, 2024.

#### Note 28.18 Authorisation for issue of the Financial Statements

The Financial Statements were authorised for issue by the Board of Directors on April 18, 2024.

In terms of our report attached  For Deloitte Haskins & Sells LLP  Chartered Accountants		For and on behalf of the Board of Directors	
Ketan Vora Partner	Rajeev Kumar <b>Director</b> (DIN: 07731459)	Yogesh Vyas <b>Director</b> (DIN: 08914578)	Ankit Mankodi <b>Director</b> (DIN: 08914579)
Mumbai April 19, 2024			Mumbai April 18, 2024



O-16, East site offices, Atul 396 020, Gujarat, India

# Attendance slip

4th Annual General Meeting, Friday, August 23, 2024

DP ID	Folio number   Client ID		
Full name of the shareholder   proxy attending	the meeting		
First name) (N	/liddle name)	(Surnam	e)
First holder   joint holder   proxy (strike out which	ever is not applicable)		
Full name of the first holder (if joint holder   proxy	attending)		
First name) (N	1iddle name)	(Surnam	e)
Sianature of the shareholder I proxy			
Full name of the first holder (if joint holder   proxy	attending)	(Surnam	e)

Registered office: O-16, East site offices, Atul 396 020, Gujarat, India

#### **Proxy form**

{Pursuant to Section 105 (6) of the Companies Act, 2013 and Rule 19 (3) of the Companies (Management and Administration) Rules, 2014}
Corporate identification number: U24239GJ2020PLC117229

Name of the company: Amal Speciality Chemicals Ltd.

Registered office: 0-16, East site offices, Atul 396 020, Gujarat, India

, regis	cerea ornice. O 10	Last site offices, ritar 555 525, Gajarat, maia
Nam	e of the member(	s):
Regi	stered address:	
E-mo	ail address:	
Folio	number   Client II	D: DP ID:
1. N	, being the memb lame: Address:	er(s) ofshares of the above named Company, hereby appoint:
	-mail address: Signature:	, or failing him   her
	lame: Address:	
		, or failing him   her
	lame: Address:	
	-mail address: iignature:	
Comp	any, to be held on	tend and vote (on a poll) for me   us and on my   our behalf at the 3rd Annual General Meeting of the Friday, August 23, 2024, at 03:30 pm at 0-16, East site offices, Atul 396 020, Gujarat, India and at any respect of such resolutions as are indicated below:
No.	Resolutions	
1.	Adoption of the	Financial Statements and reports thereon for the financial year ended on March 31, 2024
2.	Reappointment	of Mr Rajeev Kumar as a Director
3.	Appointment of	Mr Abhay Jadeja as a Director
_	d this day o ture of the memb	f 2024. erSignature of the proxy holder(s)
		Affix Revenue

#### Note:

This proxy form in order to be effective must be duly completed and deposited at the registered office of the Company not less than 48 hours before commencement of the meeting.

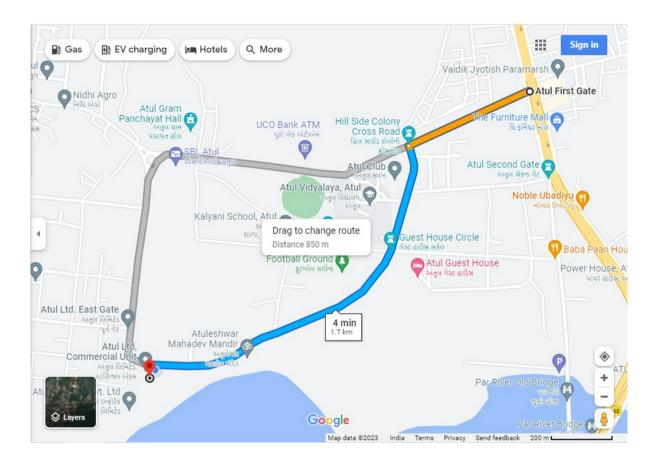
Stamp here

Amal Speciality Chemicals Ltd | Annual Report 2023-24



O-16, East site offices, Atul 396 020, Gujarat, India

# Route map



Notes

Notes	



Notes

# **Corporate information**

#### **Directors**

Mr Rajeev Kumar Ms Mahalakshmi Subramanian Mr Syamal De Mr Yogesh Vyas Mr Ankit Mankodi

#### Auditors

Deloitte Haskins & Sells, LLP

# Registered office

O-16, East site offices Atul 396 020, Gujarat, India amal\_speciality@amal.co.in

#### **Bankers**

Axis Bank

O-16, East site offices Atul 396 020, Gujarat India